Made to Order/Special Specifications Please consult with SMC for detailed specifications, size and delivery.



Made to Order

Ocatonte		Applicable model							Reference
Contents	Symbol	AFF	АМ	AMD	AME	AMF	AMG	АМН	page
1. With Differential Pressure Gauge (GD40-2-01)	X6	•	•	•	_	_	_	•	P.211
2. With Differential Pressure Switch (With Indicator)	X37	•	•	•	_	_	_	•	P.211
3. With IN-OUT Flange	X15	•	•	•	_	_	•	•	P.212
4. With Pressure Differential Gauge (GD40-2-01), IN-OUT Flange	X17	•	•	•	_		_	•	F.212
5. N.C., N.O. Auto Drain, Drain Piping Type	X26	•	•	•	_		•	•	P.213
6. White Vaseline Specifications	X12	•	•	•	•	•	•	•	F.213
7. Mist Separator for High Flow Rate (0.3 μ m)	X13	•	_	_	_	_	_	_	P.214

Special Specifications

Contents		Applicable model						Reference
		АМ	AMD	AME	AMF	AMG	АМН	page
Clean Series (10-Series)		•	•	•	•	_	•	D 045
Copper-free, Fluorine-free (20-Series)	•	•	_	_	_	•	_	P.215

Made to Order Specifications 1

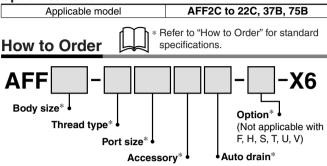


Please consult with SMC for detailed specifications, size and delivery.

1. With Differential Pressure Gauge (GD40-2-01)

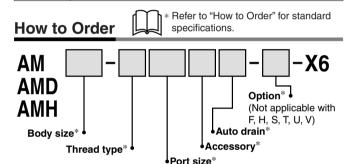
A differential pressure gauge that keeps track of the filter life is installed on the filter itself. This facilitates piping and achieves a compact design.

Specifications



Specifications

Applicable	AM150C to 550C, 650, 850, AMD150C to 550C, 650, 850,
	AMH150C to 550C, 650, 850



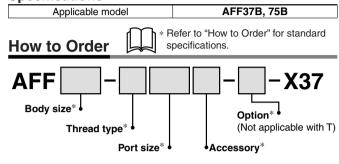


- Note) The AMG series is not applicable since water drops could ingress inside its differential pressure gauge, resulting in malfunction or damage to the product.
 - Cannot be mounted to the AME and AMF series. (It affects the cleanliness at the outlet.)

2. With Differential Pressure Switch (With indicator) (125 VAC, 30 VDC)

Allows visual confirmation of differential pressure which indicates the element life. The built-in contact enables remote control.

Specifications



Specifications

Applicable model		AM650, 850, AMD650, 850, AMH650, 850
How to Order	11 1 11	efer to "How to Order" for standard pecifications.
AMD AMH Body size*		Option* (Not applicable with T) Accessory*

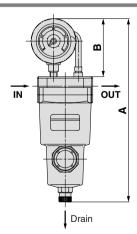
ANACEO OEO ANADOEO OEO



Note) • The AMG series is not applicable since water drops could ingress inside its differential pressure gauge, resulting in malfunction or damage to the product.

Port size

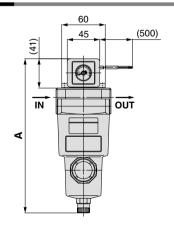
Dimensions



				(mm)
Series AFF	Series AM, AMD, AMH	Port size	Α	В
Size	Size	Port Size	A	В
2C	150C	1/8, 1/4	239	80
4C	250C	1/4, 3/8	252	80
8C	350C	3/8, 1/2	284	80
11C	450C	1/2, 3/4	305	80
22C	550C	3/4, 1	339	80
37B	650	1, 1 ½	391	80
75B	850	1 1/2, 2	541	80

Dimensions

Thread type*



			(111111)	
Series AFF	Series AM, AMD, AMH	Dort size	Δ.	
Size	Size	Port size	A	
37B	650	1, 1 ½	352	
75B	850	1 1/2, 2	501	

(mm)

IDFB ID

AT

IDU

IDFA

IDG AMG

AFF AM

AMD

AMH AME

AMF

SF SFD

LLB

AD□

GD

Made to Order Specifications 2 😅

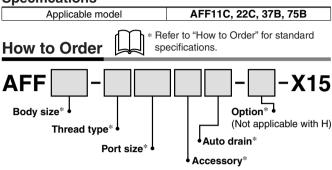


Please consult with SMC for detailed specifications, size and delivery.

3. With IN-OUT Flange

Makes flange piping easier when filter ports on IN and OUT are flange connection. (Flange material: Carbon steel)

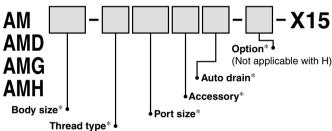
Specifications



Specifications

Applicable	AM450C, 550C, 650, 850, AMD450C, 550C, 650, 850,
model	AMH450C, 550C, 650, 850, AMG450C, 550C, 650, 850

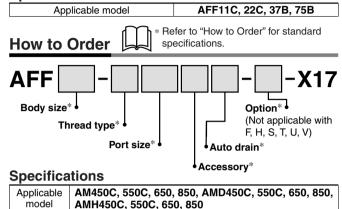




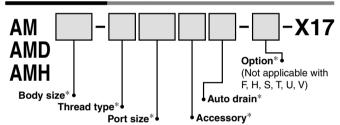
4. With Differential Pressure Gauge (GD40-2-01), IN-OUT Flange

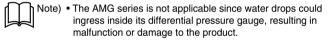
The differential pressure gauge is mounted on the main body to monitor the life of a filter by checking its clogging status. Ports on IN and OUT are flange connection type. (Flange material: Carbon steel)

Specifications

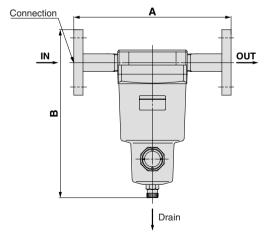






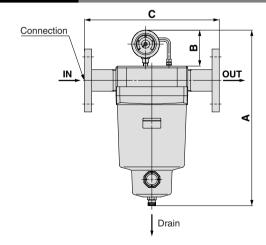


Dimensions



				(111111)
Series AFF	Series AM, AMD, AMG, AMH	Connection	Α	В
Size	Size	Connection	4	В
11C	450C	15 (1/2B), 20 (3/4B), 25 (1B) JIS 10K FF flange	240	255
22C	550C	20 (3/4B), 25 (1B) JIS 10K FF flange	260	297
37B	650	25 (1B), 40 (1 ½B) JIS 10K FF flange	300	349
75B	850	40 (1 ½B), 50 (2B) JIS 10K FF flange	380	497

Dimensions



					(111111)
Series AFF	Series AM, AMD, AMH	Connection	Α	В	٠
Size	Size	Connection	A		
11C	450C	15 (1/2B), 20 (3/4B), 25 (1B) JIS 10K FF flange	305		240
22C	550C	20 (3/4B), 25 (1B) JIS 10K FF flange	339	80	260
37B	650	25 (1B), 40 (1 ½B) JIS 10K FF flange	391	00	300
75B	850	40 (1 ½B), 50 (2B) JIS 10K FF flange	541		380

(mm)

(mm)

Made to Order Specifications 3 www.



HAA

HAW

AT

IDU **IDFA**

IDFB

ID

IDG

AMG

AFF

LLB

AD

GD

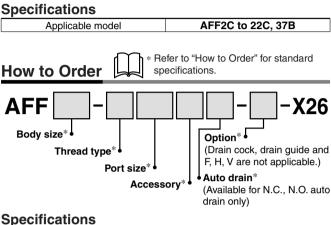
Please consult with SMC for detailed specifications, size and delivery.

5. N.C., N.O. Auto Drain, Drain Piping Type

Drain piping type (drain guide specification) to the drain exhaust from N.C. auto drain and N.O. auto drain. N.C. type is not available for the AFF37B and AM□650.

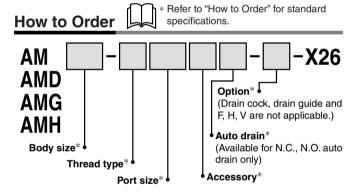
6. White Vaseline Specifications

Changed the grease for O-rings and gaskets as lubricant to white



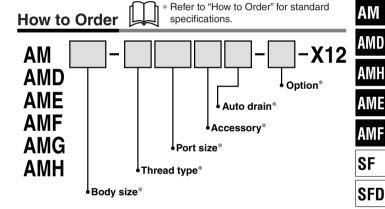


AM□150 to 650

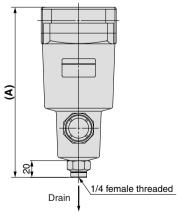


Specifications AFF37B, 75B Applicable model Refer to "How to Order" for standard **How to Order** specifications. **X12** Option* Body size* Thread type Auto drain* Port size Accessory **Specifications**

Applicable AM650, 850, AMD650, 850, AME650, 850, AMF650, 850, AMG650, 850, AMH650, 850 model



Dimensions



			(mm)
Series AFF	Series AM, AMD, AMG, AMH	Port size	^
Size	Size	Port Size	A
2C	150C	1/8, 1/4	159
4C	250C	1/4, 3/8	172
8C	350C	3/8, 1/2	204
11C	450C	1/2, 3/4	225
22C	550C	3/4, 1	259
37B	650	1, 1½	311

Made to Order Specifications 4 www.



Please consult with SMC for detailed specifications, size and delivery.

7. Mist Separator for High Flow Rate (0.3 μm)

Use this product when the conventional mist separator (Series AM) cannot dispose of a high flow rate. The specifications other than the nominal filtration rating are all equivalent to that of the AFF75A to 220A.

