


GK-C CONDENSED CATALOG









MACHINE GUARDING SAFETY PRODUCTS

- Safety Interlock Switches
- Non-Contact Safety Sensors
- Emergency Cable-Pull Switches
- Safety Controllers
- Safety Light Curtains
- Hinged Safety Interlocks
- Safety Edges/Bumpers

- Safety-Rated Limit Switches
- Safety Foot Switches
- Safety Pressure Mats
- Programmable Safety Controller
- Safe Speed Monitors
- Electronic Safety Sensors
- Serial Diagnostic Gateways



MACHINE SAFEGUARDING SOLUTIONS FOR YOUR INDUSTRY

8

12

Page

5

1 Safety Switches with Separate Actuator	4
2 Safety Switches with Solenoid-Latching	4
3 Application Accessories	5
4 Speed Control	5
5 Emergency Cable-Pull Switches	6
6 Non-contact Safety Sensors	6
Pulse-echo based Non-contact	
Safety Sensors	7

Courtesy of Steven Engineering, Inc. - (800) 258-9200 - sales@steveneng.com - www.stevenengineering.com

3



Page

	-
8 Hinged Safety Interlock Switches	7
9 Safety Rated Limit Switches	8
10 ASi Technology	8
11) Fail-to-Safe Safety Edges	9
12 Safety Pressure Mats	9
13 Safety Light Curtains & Beams	10
14 Protect PSC	10
15 Safety Controllers	11

KEYED INTERLOCK SWITCHES

AZ 17



AZ 15/16



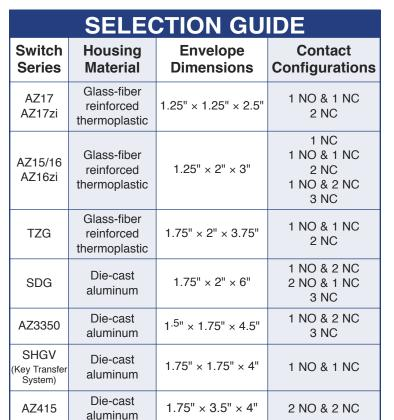
AZ 3350







AZ 415



2 KEYED INTERLOCK SWITCHES WITH SOLENOID LATCHING





AZM 415



AZM 170

SELECTION GUIDE				
Switch Series	Housing Material	Envelope Dimensions	Contact Configurations	
AZM170	Glass-fiber reinforced thermoplastic	1.25" × 2.5" × 5"	1 NO & 1 NC 2 NC*	
AZM161	Glass-fiber reinforced thermoplastic	1.25" × 3.5" × 5.125"	2 NO & 4 NC	
TZF/TZM	Glass-fiber reinforced thermoplastic	1.5" × 4" × 5"	2 NO & 1 NC*	
TKF/TKM	Die-cast aluminum	2.5" × 3.5" × 8"	2 NO & 2 NC	
TZKF/ TZKM	Glass-fiber reinforced thermoplastic	1.75" × 2" × 7"	1 NO & 2 NC*	
AZM415	Die-cast aluminum	2" × 5" × 5.5"	2 NO & 2 NC 3 NO & 3 NC	

*Other contact versions available. Please consult factory for additional information.

3 APPLICATION ACCESSORIES

	TOCHECHICAL	SELECTION GUIDE
		STS Safety Handle Assembly with Emergency Release Option
		For AZ16, AZ3350, AZ415, AZM161 & AZM415 Interlock Switches
		B25 Safety Door Handle For AZ17 & AZM170 Interlock Switches
STS with TFA/TFI	B25	ZSD 3-Position Hand-held Enabling Device
STS WILL FR/TFI	620	Provides machine stop control
		TFH Safety Foot Control
_		3-stage operation to stop hazardous movements whether released or fully depressed in an emergency situation
		SEPK(G) Two-Hand Control Consoles
	ų	Lexan or die-cast housing, integrated e-stop mushroom pushbutton, light-force mushroom pushbutton actuators requiring simultaneous operation
1		BDF Control Stations
BDF	ZSD	An IP65 Rated enclosure with positions for up to 4 control elements: E-Stop button, illuminated and non-illuminated pushbuttons, selector switches, keyed selector switches, or LED indicator lights.
		TFA/TFI Guard Alignment Aid
		Self centering guide helps align guard and provides end stop. For inside or outside mounting.
		CSA-M-1 Magnetic Latch
тец	SEDK(C)	Magnetic force helps keep guard door closed and provides end stop.
TFH	SEPK(G)	

4 SPEED CONTROL



SELECTION GUIDE					
Switch Series	Operating Voltage	Types of inputs monitored	Type of speed control	No. of enabling circuits	No of Aux. outputs
AZS 2305	24VDC 110VAC 230VAC	Time	Timer	3	2 PNP
FWS 1205	24VDC	2 impulse sensors	Standstill	2	2 PNP
FWS 2505	24-230 VAC/DC	2 impulse sensors	Standstill	4	1 NC 2 PNP
DN3PS2	24V DC	Back EMF (up to 690V AC)	Sensor-less standstill	2	None
DNDS	24VDC	Encoder Resolver Proximity switches	Upper/lower Standstill Safe Motion	Various	Various

CEL ECTION

5 EMERGENCY CABLE-PULL SWITCHES



SELECTION GUIDE				
Switch Series	Housing Material	Max. Span	Contact Configurations	Integral E-Stop
ZQ700	Glass-fiber reinforced thermo- plastic	32.5 feet	1 NO & 1 NC 2 NC	No
ZQ900	Die-cast zinc	165 feet	1 NO & 1 NC 2 NC 2 NO & 2 NC 1 NO & 3 NC 4 NC	Available
T3Z 068	Die-cast iron	165 feet (Each Direction)	1 NO & 1 NC 2 NO & 2 NC 3 NO & 3 NC	No
EX-ZQ900 Die-cast Zinc 165 feet 165 feet 1 NO & 1 NC 2 NC 2 NO & 2 NC 1 NO & 3 NC 4 NC				
Cable and Accessories available, including S900 Tensioner.				

6 NON-CONTACT SAFETY SENSORS

BNS 16	BNS 260
BINS 36	
BNS-B20	

SELECTION GUIDE

Switch Series	Approximate Envelope Dimensions	Operating Voltage	Contact Configurations
BNS260	1.0" x 1.4" x 0.5"	24 VDC	1 NO & 1 NC, 2 NC 1 NO & 2 NC, 3 NC
BNS36	3.5" x 1.0" x 0.5"	24 VDC	1 NO & 1 NC, 2 NC 1 NO & 2 NC, 3 NC
BNS303	1.18" Dia x 1.74"	100 VAC/DC	1 NO & 1 NC 1 NO & 2 NC
BNS30 & BNS300	1.18" Dia x 3.07"	24VDC	1 NC
BNS333	4.5" x 1.7" x 1.7"	24VDC	1 NC
BNS16	1.25" x 2" x 3"	100 VAC/DC	1 NO & 2 NC
BNS40S	0.5" x 1.0" x 3.5"	24 VAC/DC	1 NO & 2 NC
BNS-B20	N/A	24 VDC	1 NO & I NC

7 PULSE-ECHO & RFID TECHNOLOGY ...NON-CONTACT SAFETY SENSORS





CSS 34

Gateway



-24



RSS36

SELECTION GUIDE				
Switch Series	Туре	Envelope Dimensions	Output Configurations	
CSS 180	Cylindrical Safety Sensor	0.7"Dia. × 3.6"	2 PNP Safety 1 Diagnostic	
CSS 30S	Stainless Steel Cylindrical Safety Sensor	1.18"Dia. × 3.5"	2 PNP Safety 1 Diagnostic	
CSS 34	Rectangular Safety Sensor	1" × 4" × 1"	2 PNP Safety 1 Diagnostic	
CSS 16	Safety Sensor in AZ16 Housing	1.25" × 2" × 3"	2 PNP Safety 1 Diagnostic	
RSS36	Rectangular RFID Sensor	1" x 1" x 4.2"	2 PNP Safety 1 Diagnostic	
SD Gateways for Field Bus		Serial Diagn	ostic Converters	

...ELECTRONIC SAFETY SWITCHES WITH OR WITHOUT LOCKING



AZ 200





AZM200



AZM 300

SELECTION GUIDE					
Switch	Туре	Envelope	Output		
Series		Dimensions	Configurations		
AZ 200	Interlock	1.57" x 1.96" x 8.66"	2 PNP Safety 1 or 3 Diagnostic		
AZM 200	Solenoid	1.57" x 1.96" x	2 PNP Safety		
	Interlock	8.66"	1 Diagnostic		
MZM 100	Magnetic- Latching Interlock	1.75" × 7.25" × 1.75"	2 PNP Safety 1 Diagnostic		
AZM300	Solenoid Interlock	4" × 3.4" ×	2 PNP Safety		
	(RFID)	1.33"	1 Diagnostic		

8 HINGED SAFETY INTERLOCK SWITCHES





TESZ





TESF

SELECTION GUIDE				
Switch Series	Housing Material	Angular Displacement for Contact Opening	Contact Configurations	
TESF	Die-cast zinc	3° Fixed or Adjustable	1 NO & 2 NC 2 NO & 2 NC	
TESZ	Glass-fiber reinforced thermoplastic	4.5°	1 NO & 2 NC 3 NC	
TVS335	Die-cast aluminum, enamel finish	2°	1 NO & 1 NC 2 NC	
T.C 235	Die-cast zinc, enamel finish	4.5°	1 NO & 1 NC 2 NC 1 NC	
T.C 236	Glass-fiber reinforced thermoplastic	4.5°	1 NO & 1 NC 2 NC 1 NC	

9 SAFETY-RATED LIMIT SWITCHES



*Heavy-duty limit switches available.	Please consult factory.
---------------------------------------	-------------------------

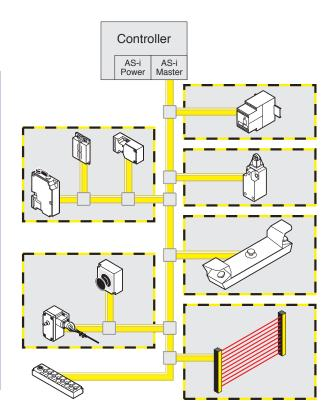
SELECTION GUIDE							
Switch Series	Housing Material	Housing Dimensions	Degree of Protection	Contact Config- urations			
Z/T235	Die-cast zinc	1.25" × 1.25" × 2.5"	IP67	1 NO & 1 NC 2 NO 2 NC			
Z/T236	Glass-fiber reinforced thermoplastic	1.25" × 1.25" × 2.5"	IP67	1 NO & 1 NC 2 NO 2 NC			
Z/T335	Die-cast aluminum	1.5" × 1.25" × 3"	IP67	1 NO & 1 NC 2 NO 2 NC			
Z/T336	Glass-fiber reinforced thermoplastic	1.5" × 1.5" × 3"	IP67	1 NO & 1 NC 2 NO 2 NC			
ZSM476	Glass-fiber reinforced thermoplastic	1.4" x 1.2" x 4"	IP67	1 NC 1 NO 1 NO & 1 NC 3 NC 1 NO & 2 NC			

10 ASi TECHNOLOGY

SCHMERSAL offers a diverse family of AS-Interface Safety at Work (SaW) enabled safety components. Emergency-stop command devices, safety switches, solenoid interlocks or safety light curtains are simply connected to the yellow AS-Interface (ASi) cable. A safety monitor is added for the evaluation of the safety system. ASi wiring systems are one of the most flexible networks available, replacing more complex systems and drastically simplifying wiring and diagnostics, while reducing cost and installation time.

ASi Saw system features:

- · Up to 31 standard and safety slaves
- No safety PLC necessary
- Maximum response time of 40ms
- · Safety-relevant signals can be integrated into plant diagnostics
- · Certified up to Control Category 4 according to EN954-1
- Certified up to PLe to EN ISO 13849-1
- Certified up to SIL 3 to IEC 61508



11 FAIL-TO-SAFE SAFETY EDGES



SCHMERSAL's rugged high-tear resistant rubber safety edges are available as sub-components or produced to user specifications. With a choice of aluminum mounting rails, they offer easy installation wherever crushing or shearing points must be safeguarded.

12 SAFETY PRESSURE MATS



SCHMERSAL offers a broad family of standard and custom-made industrialgrade safety pressure mats. Available in 6 standard sizes ranging from 250mm x 500mm to 1000mm x 1500mm and an infinite choice of custom shapes

SMS 4 system available with a choice of 2 different edge finishing profiles.

SMS 5 system manufactured with an integrated trim, eliminating the need for a trim kit package.

SMS 5


13 OPTO-ELECTRONIC SAFETY DEVICES



SCHMERSAL offers a family of fully CE-compliant "Category 4" Safety Light Curtains. Units are available with 14mm, 30 and 50mm resolution for protection fields of 170mm to 1770mm. Each features an integral safety controller with dual 500mA PNP safety outputs and built-in blanking function as standard features. Units are UL & CSA certified, and IP67 rated. Models are available that provide IP69K protection - making them able to withstand high-temperature and high-pressure washdowns. Additional models are available with an integrated muting function, allowing process materials to pass through the curtain out of the hazardous area while still preventing workers from entering.

In addition SCHMERSAL offers their Series SLB Category 2 and Category 4 single light beams for perimeter guarding. Category 2 units feature a 4m sensing range. Category 4 units feature a 15m sensing range. Each is available with a compatible safety controller and plug-in cables for easy installation.

PROTECT – PSC



module



The Protect PSC is a modular, programmable safety control system designed to accept emergency-stop command devices, safety switches and opto-electronic protective devices. The modular design gives the user the ability to select individual input and output modules to configure a system to meet their individual requirements, with future expansion possible.

Unique to the PSC is the ability to build a complex safety system without programming. This is accomplished using the Mode 1 operating mode, a "hard-wired" version where the system functions result from the arrangement or order of the individual modules at the master/sub-master module. The different system modules provide the user with a fixed number of inputs and outputs. Mode 3 is the free programmable operating mode, where different inputs and outputs of the entire system can be assigned by means of an IEC 61 131-compliant programming language. The smallest system includes 8 inputs and 6 outputs, with over 250 inputs/outputs available when the system is fully extended. The Protect PSC is suitable for Control Category 4 to EN 954-1, PLe to EN13 849-1 or SIL 3 to IEC 61 508.

15 SAFETY CONTROLLERS **Protect**. SERIES

For monitoring & control of machine guarding safety systems using:

- Safety Interlock Switches
- Safety Limit Switches
- Safety Light Curtains
- E-Stop Pushbuttons
- Cable-Pull Switches
- Two-Hand Controls



SELECTION GUIDE								
Model	Operating Voltage (U _B)	Types of Inputs Monitored	No. of Input Devices Monitored	No. of Safety Outputs	No. of Auxiliary Outputs	Feedback Moni- toring	Type of Reset	Cross- short Monitoring
SRB 201 ZH	24V DC	Two-hand control (dry contacts)	2	2	1 N.C.	Yes	Automatic	Yes
SRB 301 HC/R	24V AC/DC or 48-230V AC	Two-hand control Safety Mats	2	3	1 N.C.	Yes	Monitored- manual	Yes
SRB 301 HC/T	24V AC/DC or 48-230V AC	Safety Mats	1	3	1 N.C.	Yes	Monitored- manual or Automatic	Yes
SRB 202 MSL	24V DC	Muting module	2	2	2	Yes	Automatic	Yes
SRB 206 ST*	24V AC/DC or 48-230V AC	Dry contacts	6	2	6 PNP	Yes	Monitored- manual or Automatic	No
SRB 206 SQ*	24V AC/DC or 48-230V AC	Dry contacts	6	2	6 PNP	Yes	Monitored- manual or Automatic	Yes
SRB 211 AN	24V AC/DC	Dry contacts	1	2 (stop 0) 1 (stop 1)	1 PNP	Yes	Monitored- manual or Automatic	Yes (selectable)
SRB 211 ST	24V AC/DC	Dry contacts or PNP-type outputs	1	2 (stop 0) 1 (stop 1)	1 PNP	Yes	Monitored- manual or Automatic	Yes (selectable)
SRB 301 LC or SRB 301 LCI	24V AC/DC	Dry contacts	1	3	1 N.C.	Yes	Manual or Automatic	Yes (selectable)
SRB 301 LCB	24V AC/DC	Dry contacts or PNP-type outputs	1	3	1 N.C.	Yes	Manual or Automatic	No
SRB 301 MC	24V AC/DC	Dry contacts or PNP-type outputs	1	3	1 N.C.	Yes	Manual or Automatic	Yes
SRB 301 MA	24V AC/DC	Dry contacts or PNP-type outputs	1	3	1 N.C.	Yes	Monitored- manual	Yes (selectable)
SRB 301 ST	24V AC/DC	Dry contacts or PNP-type outputs	1	3	1 N.C.	Yes	Monitored- manual or Automatic	Yes (selectable)
SRB 301 ST- 230V	48V-230V AC	Dry contacts	1	3	1 N.C.	Yes	Monitored- manual or Automatic	No
SRB 301 SQ- 230V	48V-230V AC	Dry contacts	1	3	1 N.C.	Yes	Monitored- manual or Automatic	Yes
SRB 324ST	24V AC/DC	Dry contacts or PNP-type outputs	1	3 (stop 0) 2 (stop 1)	1 N.C. plus 3 PNP	Yes	Monitored- manual or Automatic	Yes
SRB 401 LC	24V AC/DC	Dry contacts	1	4	1 N.C.	Yes	Manual or Automatic	Yes
SRB 504 ST	24V AC/DC	Dry contacts or PNP-type outputs	1	5	1 N.C. plus 3 PNP	Yes	Monitored- manual or Automatic	Yes

Model	Operating Voltage (U _B)	Types of Inputs Monitored	No. of Input Devices Monitored	No. of Safety Outputs	No. of Auxiliary Outputs	Feedback Monitoring	Type of Reset	Cross-short Monitoring	
	DIFFERENTIATED-INPUT SAFETY CONTROLLERS								
SRB 202 C	24V DC	Dry Contacts	2	2	2 N.C.	Yes	Depends upon model	Depends upon model	
SRB 400 C	24V DC	Dry Contacts	2	4	None	Yes	Depends upon model	Depends upon model	
	SAFETY OUTPUT EXPANSION MODULE								
SRB 402 EM	24V AC/DC	N/A	N/A	4	2 N.C.	Yes	Automatic	N/A	
SRB 401 EM	115V AC	N/A	N/A	4	1 N.C.	Yes	Automatic	N/A	
INPUT EXPANSION MODULE									
Protect-IE	24V DC	Dry contacts	4	N/A	4 PNP	N/A	N/A	Yes	
Protect-PE	24V DC	Dry/PNP contacts	4	N/A	5 PNP	N/A	N/A	Yes	





IP69K Light Curtain



K Series joysticks

CSS30S (Pulse Echo)


N-Series Control Devices & Indicator Lights



AZM300 (RFID)



BNS40S (Coded-magnet)



RSS36 (RFID)

IP69K Test environment

Schmersal offers a range of products that meet IP69K sealing requirements ... tolerating high temperature (up to 80°C) steam or water washdowns at pressures up to 1500 psi. They are easy to clean, specifically designed to prevent the accumulation of process substances, dirt and/or bacteria.

The IP69K rating is ideal for applications where hygienic conditions are critical (food processing, medical equipment, meat packaging and pharmaceutical manufacturing). Also for harsh outdoor environments, including construction equipment, all-terrain vehicles, portable equipment, marine and automotive applications.

The range of IP69K-rated products include N series control devices and indicator lights, K series joysticks, Type 2 or 4 safety light curtains, and non-contact sensors which use coded magnets, RFID, or Pulse Echo technologies.

For additional product information, please consult factory.



660 White Plains Road Suite 160 Tarrytown, New York 10591

Tel: (914) 347-4775 Fax: (914) 347-1567

E-mail:salesusa@schmersal.com

www.schmersalusa.com

PRINTED IN U.S.A.



15 Regan Road Unit #3 Brampton, Ontario L7A 1E3

Tel: (905) 495-7540 Fax: (905) 495-7543

E-mail: salescanada@schmersal.com

www.schmersalcanada.com

GK-C 5/13