

Digital AC Drive with CSP™*

for 3-Phase AC Induction Motors

(Factory Programmable for PMAC Motors)

NEMA 1 / IP 20 Enclosure

Primary Features

Horsepower 1/8 to 1/2 HP** One Model for 115 and 230 VAC - 1ph Input Output 230 VAC - 3ph Starting Torque 200% Ultra Bright Digital Display with LED Status Indicators Front Panel Power On/Off Switch

GFCI Compatible

Contains proprietary software which prevents GFCI circuit breakers and outlets from tripping***.

Benefits

Saves Time

Easy to Install and Simple to Operate Does not require commissioning With CSP™ you are up and running in less than 10 minutes.

Motors Last Longer

Proprietary CL Software

Provides overload protection, prevents motor burnout and eliminates nuisance tripping. UL approved as electronic overload protector for motors.

Energy Saving

Uses only the power the application requires. Replacing constant speed with variable speed will significantly reduce energy costs.

Customization for OEM's

When an off the shelf drive does not meet your needs,

KB will work with you to provide a custom drive solution, Ready to Use, "Out-of-the-Box." Customization includes: Pre-calibrating or programming of a stock control, adding a custom label or branding, custom software, PLC functions or designing a new control.

*CSPTM = Common Sense Programming. Parameters are organized into easy-to-understand intuitive groups. **Lower horsepower models available (KBWK-21D, 2P3D, 2P6D).

***Use program function F0.04 to set the drive for GFCI operation (may increase audible motor noise).



KB Electronics, Inc. kbelectronics.com • info@kbelectronics.com









Courtesy of Steven Engineering, Inc - (800) 258-9200 - sales@steveneng.com - www.stevenengineering.com



Additional Features

Sensorless Flux Vector Control

Flux Vector Compensation with Static Auto-Tune provides excellent speed regulation with high torque loads throughout the entire speed range. Auto energy saving at light loads. Smooth motor torque.

Electronic Inrush Current Limit (EICL™) Protection

Eliminates harmful inrush AC line current during power up.

Jog

Provides a fixed preset speed.

Built-in Potentiometer

Sets motor speed in lieu of keypad.

Ride-Through

Provides smooth recovery to the previous set speed during a momentary power loss.

Holding Torque at Zero Speed

Resists motor shaft rotation when the drive is in "Stop" mode.

Regeneration Protection

Eliminates tripping due to high bus voltage caused by rapid deceleration of high inertial loads.

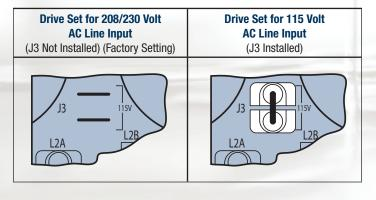
Undervoltage and Overvoltage Protection

Shuts down the drive if the AC line input voltage goes above or below the operating range.

Short Circuit Protection

Shuts down the drive if a short circuit occurs at the motor (phase-to-phase).

Drive Input Voltage Settings



Visit kbelectronics.com

to learn about Build-A-Drive™ , KB's New AC Inverter Program and to watch the new KBAC installation demo video.



Applications

- Actuators Air Cleaners Amusement Rides
- Ball Pitching Machines
 Blowers
 Boat Lifts
- Bowling Alley Lane Cleaners
 CNC
 Conveyors
- Door and Gate Openers Drilling Duct Cleaners
- Dumbwaiters Elevators and Hoists
- Exercise Equipment Fabric Processing Fans
- Feeders Film Processing Floor Cleaning
- Food Processing Garment Cutting
- Grinding and Polishing Hoppers Horse Walkers
- HVAC Indexers Irrigation Laminating
- Lift Station Pumps
 Machine Tools
- Medical Milling Mixers Oven Conveyors
- Packaging Paint Blenders, Shakers, and Sprayers
- Paper Handling Portable Equipment Used with GFCIs
- Pottery Wheels Printing
- Pumps Range Hoods Sandblasting Saws
- Sewing
 Stretch Wrap
 Textile
 Treadmills
- Therapeutic Vibrators Washing Machines
- Wave Soldering
 Web Processing
 Wheelchair Lifts
- Whole House Vacuums and Attic Fans
- Wire Feeders Wood and Metal Lathes and Cutters
- Winders and Unwinders



KB Electronics, Inc. kbelectronics.com • info@kbelectronics.com

Automation and Control

Ratings

115/230 VAC 1-Phase Input • 230 VAC 3-Phase Output

			Ratings		Net Weight	
Model No.	Enclosure	Part No.	HP, (kW)	Amps	Lbs.	kg
KBWK-23D	NEMA 1 / IP 20	8860	1/2, (0.37)	2.4 ¹	1.72	0.78

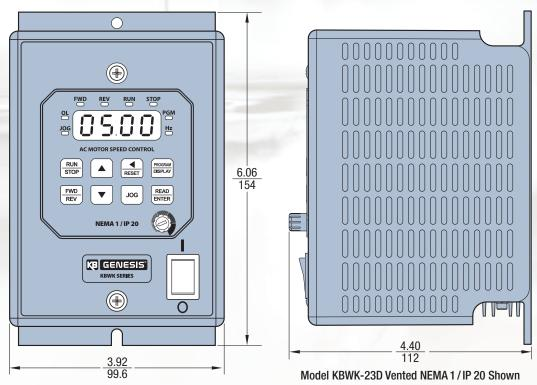
Notes: 1) Rated 2.2 Amps on 115 VAC input.

Specifications

Maximum Load (% of Current Overload for 2 Minutes)	150		
Switching Frequency (kHz)	8, 12, 16		
Output Frequency Resolution (Hz)	0.06		
Minimum Output Frequency to Motor (Hz)	1		
Acceleration Time (Seconds)	0.1 – 180		
Deceleration Time (Seconds)	0.3 – 180		
Speed Range (Ratio)	60:1		
Speed Regulation (30:1 Speed Range, 0 – Full Load) (% Base Speed)	2.5		
Stalled Motor Trip Time (Seconds)	6		
Braking	Regenerative*		
Operating Temperature Range (°C / °F)	0 - 40 / 32 - 104		
Storage Temperature (°C / °F)	-25 - +85 / -13 - +185		

*DC Injection Braking - Programmable via keypad.

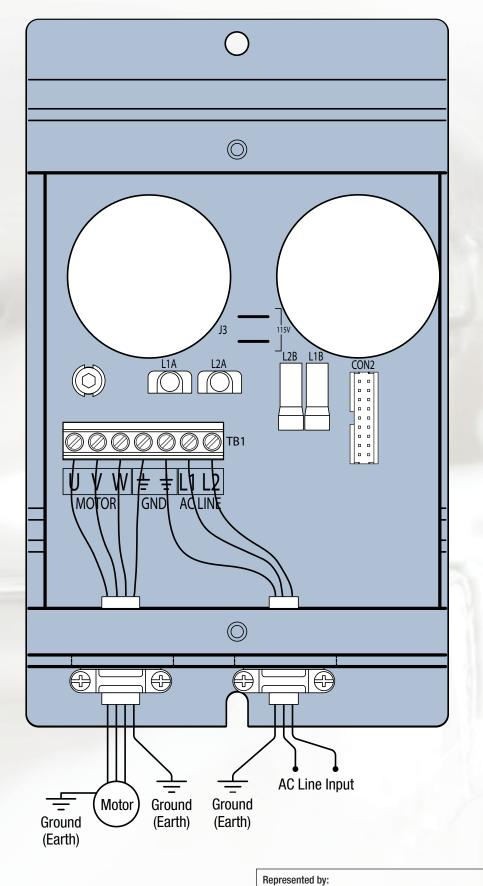
Dimensions - (Inches/mm)



KE GENESIS KB Electronics, Inc. kbelectronics.com • info@kbelectronics.com

Automation and Control

Control Layout





KB ELECTRONICS, INC. 12095 NW 39th Street, Coral Springs, FL 33065-2516 (954) 346-4900 • Fax (954) 346-3377 Outside Florida Call Toll Free (800) 221-6570 info@kbelectronics.com • www.kbelectronics.com

A42163 - Rev. A - 9/2014