## Honeywell



### MICRO SWITCH™ DM | DP Series Snap-in Panel Mount Basic Switches

MICRO SWITCH<sup>TM</sup> DM/DP basic switches are designed for a variety of applications, and known for their compact, lightweight design and accurate repeatability. The DM/DP Series is a special application precision switch that can be used in a variety of applications, including appliance door lights and door interlocks, as well as service panels.

The DM/DP Series snap-action switches have momentary, push-pull, and pull-to-cheat configurations. The quick-connect terminals and snap-in, panel-mount housings provide easy installation. In addition to the standard quick-connect terminals (4,78 mm x 0,51 mm [0.188 in x 0.020 in]), larger 6,35 mm x 0,81 mm [0.25 in x 0.032 in] quick-connect terminals can be provided.

### What makes our switches better?

- The right switch at the right cost for the product performance
- Series meets industries' most common standard applications eliminating need for product modifications
- Repeatable and consistent performance for up to one million lifecycles
- DP Series meets UL 508 requirements with extended electrical endurance for industrial applications



# Features and Benefits

#### **EASY INSTALLATION**

Attractive, rugged **snap-in design** allows these switches to be easily installed. Quick-connect terminals reduce installation time.

#### **VARIETY OF CIRCUITRIES AND OPERATING ACTIONS**

DM and DP Series switches offer a choice of **momentary**, **push-pull**, **or pull-to-cheat** actions to meet equipment requirements. Circuitry options of **SPDT**, **DPDT**, **and SPNO** fit a number of applications.

### Options for low energy circuits

#### **LONG LIFE**

With a mechanical life of up to **1,000,000 operations**, DM and DP Series switches deliver repeatable and consistent performance.

### **UL 508 for industrial control equipment**

#### WIDE OPERATING TEMPERATURE RANGE

DM and DP Series operate from -37 °C to 82 °C [-35 °F to 180 °F] to meet many different environmental requirements.

#### **EASILY CONTROLS LOW-VOLTAGE DC APPLICATIONS**

Switches available with a choice of **silver or gold-alloy contacts** to handle a variety of electrical load requirements.

#### **MEETS UL 508**

DP Series meets Industrial Control Equipment's (**UL508**) requirements with extended electrical endurance of 100,000 operations for long-life applications.

#### **NORTH AMERICAN APPROVALS**

DP: UL recognized file #E22779, CSA certified file #LR4442 DM: UL recognized file #E12252, CSA certified file #LR4442

### Potential Applications





#### **APPLIANCE DOOR LIGHTS**

Used in turning lights "on" in refrigerators and freezers when the door is opened

#### **DOOR INTERLOCKS**

Found as a door interlock on residential HVAC equipment and service panels to interrupt power when door access panels are opened

#### **INDICATOR CIRCUITS**

Often used for general purposes to turn lights "on" or "off" when doors and/or panels are opened

**Table 1. Specifications** 

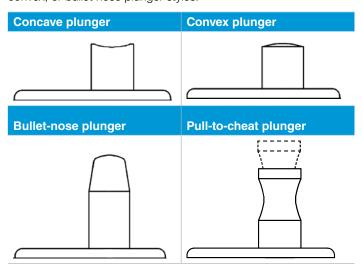
Characteristic	Parameter	
Description	snap-in panel mount basic switch	
	momentary action	
Actuators	push-pull	
	push momentary, pull-to-cheat	
Terminations	quick connect, 4,78 mm x 0,51 mm [0.188 in x 0.020 in]	
Amp rating	10 A, 16 A	
Operating temperature	-37 °C to 82 °C [-35 °F to 180 °F]	
Operating force	4,17 N [15 oz] max.	
Mechanical life	1 million operations, 95 % survival	
Circuitry	SPNO, SPDT, DPDT	
Voltage	125 Vac, 250 Vac, 277 Vac	
Approvals	UL, CSA	

**Table 2. Electrical Ratings** 

Series	Series Electrical rating					
DM UL and CSA rating: 10 A, 1/2 HP, 125, 250 or 277 Vac						
DP	UL standard 508, 14 A, 3/4 HP, 125, 250 Vac;					
DF	Pilot Duty: 150 V A - 125, 250 Vac; 16 A, 125, 250, 277 Vac; 3/4 HP, 125, 250 Vac					

#### **MOMENTARY ACTION**

Momentary action switches are available in a choice of concave, convex, or bullet nose plunger styles.



#### **PUSH-PULL**

When plunger is depressed, it remains in the depressed position and maintains circuit transfer. Switch contacts return to the previous position when the plunger is pulled to the original extended position.

#### **PULL-TO-CHEAT**

Pull-to-cheat operates normally as a momentary action switch. However, by pulling the plunger beyond the normal free position, a maintained-on position is achieved.

#### **POSSIBLE VARIATIONS**

In addition to the standard quick-connect 4,78 mm x 0,51 mm [0.188 in x 0.020 in] terminals, 6,35 mm x 0,81 mm [0.25 in x 0.032 in] terminals can be provided. The quick-connect terminals can be provided with terminals formed at different angles. DM plungers and faceplates are available in combinations of white, black, gray, or red.

#### **DM SERIES ORDER GUIDE**

Free position   22,4 mm [0.88 in]   11,4 mm [0.45 in]   11,4 mm [0.45 in]   0   0   0   0   0   0   0   0   0							1DM Series	1DM Series	1DM Series
Operating position         19,1 mm ±1,5 mm [0.750 in ±0.06 in]         9,02 mm ±1,5 mm [0.355 in ±0.06 in]           Overtravel         9,53 mm [0.375 in]         3,05 mm [0.120 in]         3,05 mm [0.120 in]         3,05 mm [0.12 in]           Operating force         4,17 N [15 oz]         4,17 N [15 oz]         4,17 N [15 oz]         4,17 N [15 oz]           Release force         0,83 N [3 oz]         0,83 N [3 oz]         0,83 N [3 oz]         0,83 N [3 oz]           Momentary         SPDT         Bullet nose         White         White         1DM1           Momentary         SPNO         Bullet nose         White         White         1DM2           Momentary         SPDT         Concave         Black         Gray         1DM3							Control of the contro	ACTIVITY OF THE STATE OF THE ST	
Operating position   [0.750 in ±0.06 in]   [0.355 in ±0.06 in]						Free position	22,4 mm [0.88 in]	11,4 mm [0.45 in]	11,4 mm [0.45 in]
Operating force         4,17 N [15 oz]         0,83 N [3 oz] <th< td=""><td></td><td></td><td></td><td></td><td></td><td>Operating position</td><td></td><td>-</td><td></td></th<>						Operating position		-	
Release force 0,83 N [3 oz]  Action Circuitry Plunger type color color  Momentary SPDT Bullet nose White White 1DM1  Momentary SPNC Bullet nose White White 1DM2  Momentary SPNO Bullet nose White White 1DM3  Momentary SPDT Concave Black Gray 1DM18						Overtravel	9,53 mm [0.375 in]	3,05 mm [0.120 in]	3,05 mm [0.12 in]
Action Circuitry Plunger type Plunger color color  Momentary SPDT Bullet nose White White 1DM1  Momentary SPNC Bullet nose White White 1DM2  Momentary SPNO Bullet nose White White 1DM3  Momentary SPDT Concave Black Gray 1DM18						Operating force	4,17 N [15 oz]	4,17 N [15 oz]	4,17 N [15 oz]
Momentary SPDT Bullet nose White White 1DM1  Momentary SPNC Bullet nose White White 1DM2  Momentary SPNO Bullet nose White White 1DM3  Momentary SPDT Concave Black Gray 1DM18						Release force	0,83 N [3 oz]	0,83 N [3 oz]	0,83 N [3 oz]
Momentary SPNC Bullet nose White White 1DM2  Momentary SPNO Bullet nose White White 1DM3  Momentary SPDT Concave Black Gray 1DM18	Action	Circuitry	Plunger type						
Momentary SPNO Bullet nose White White 1DM3  Momentary SPDT Concave Black Gray 1DM18	Momentary	SPDT	Bullet nose	White	White		1DM1		
Momentary SPDT Concave Black Gray 1DM18	Momentary	SPNC	Bullet nose	White	White		1DM2		
	Momentary	SPNO	Bullet nose	White	White		1DM3		
Momentary SPDT Convex White White 1DM21	Momentary	SPDT	Concave	Black	Gray			1DM18	
	Momentary	SPDT	Convex	White	White				1DM21

						DM301 Series	2DM Series	DM401 Series
					Free position	24,1 mm [0.95 in]	11,4 mm [0.45 in]	17,8 mm [0.70 ir
					Operating position	-	-	-
					Overtravel	15,9 mm [0.625 in]	3,05 mm [0.12 in]	13,2 mm [0.52 ir
					Operating force	-	6,67 N [24 oz]	4,17 N [15 oz]
					Release force	-	1,67 N [6 oz]	0,83 N [3 oz]
ction	Circuitry	Plunger type	Plunger color	Faceplate color				
ush-Pull	SPDT	Finger grip	Black	Gray		1DM301		
ush-Pull	DPDT	Finger grip	Black	Gray		2DM301		
omentary	DPDT	Concave	Red	Gray			2DM6	
,					i			1DM401**

 $<sup>^{\</sup>star\star}$  Extended position 23,6 mm (.930 in. max.)

#### **DM SERIES ORDER GUIDE**

		2DM Series	DM409 Series
	Free position	22,4 mm [0.88 in]	21,6 mm [0.85 in]
	Operating position	19,6 mm ±1,0 mm [0.770 in ±0.040 in]	18,9 mm ±1,3 mm [0.745 in ±0.050 in]
	Overtravel	10,2 mm [0.40 in]	15,0 mm [0.59 in]
	Operating force	6,67 N [24 oz]	6,67 N [24 oz]
	Release force	1,67 N [6 oz]	-
e			

Action	Circuitry	Plunger type	Plunger color	Faceplate color		
Momentary	DPDT	Bullet nose	Black	Black	2DM1	
Pull-to-Cheat	DPDT	Finger grip	Black	Black		2DM409

<sup>\*</sup> Latch position 16,9 mm  $\pm$  0,76 mm (.665 in.  $\pm$  .030 in.)

#### **DP SERIES ORDER GUIDE**

Circuitry

**SPNO** 

SPNO

Plunger type

Bullet nose

Finger grip

Plunger

color

White

White

Facepla

color

White

White

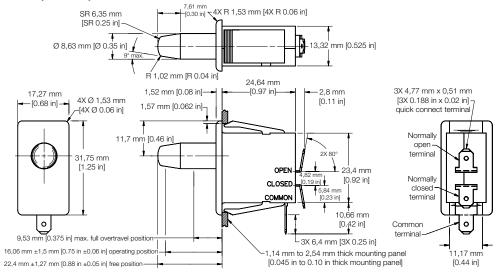
Action

Momentary

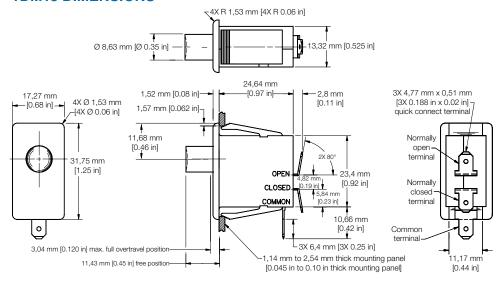
Momentary

	DP Series	DP Series
	日本 日本 大学 日本 大学 日本	
Free position	22,4 mm [0.88 in]	31,52 mm [1.242 in]
Operating position	15,1 mm ±1,5 mm [0.595 in ±0.06 in]	28,22 mm ±1,5 mm [1.112 in ±0.06 in]
Overtravel	9,53 mm [0.375 in]	4,44 mm [0.175 in]
Operating force	4,45 N [16 oz]	8,34 N [30 oz]
Release force	0.83 N [3 oz]	0.83 N [3 oz]
e		
	1DP5	
		1DP8

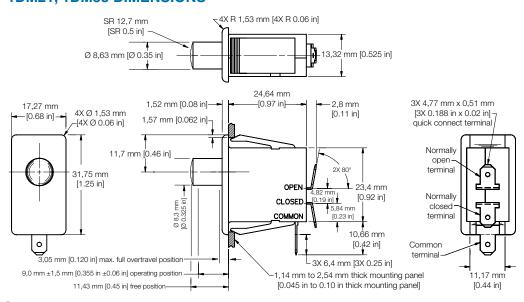
#### 1DM1, 1DM2, 1DM3 DIMENSIONS



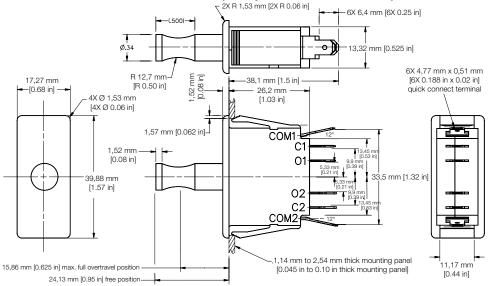
#### 1DM18 DIMENSIONS



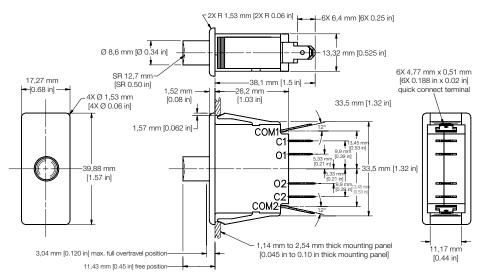
#### 1DM21, 1DM38 DIMENSIONS



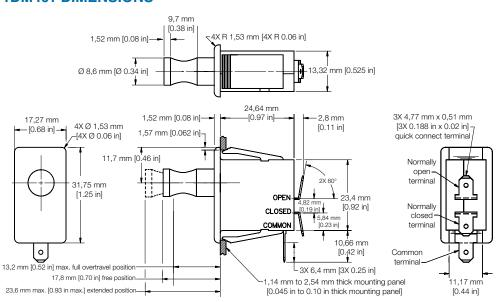
#### 1DM301, 2DM301 DIMENSIONS (two-pole version shown)



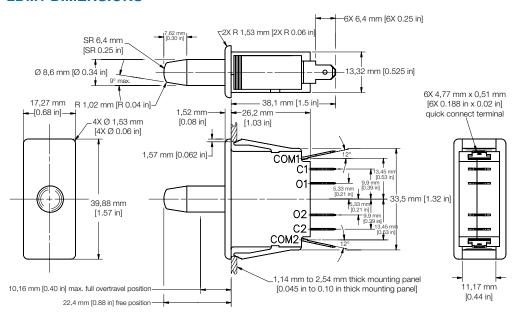
#### **2DM6 DIMENSIONS**



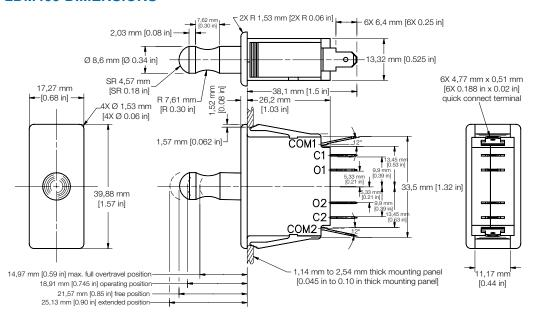
#### **1DM401 DIMENSIONS**



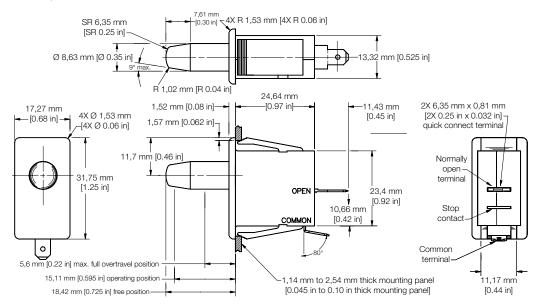
#### **2DM1 DIMENSIONS**



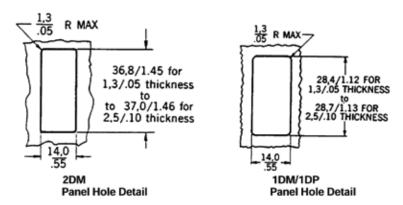
#### **2DM409 DIMENSIONS**



#### 1DP5, 1DP8 DIMENSIONS



#### **PANEL CUTOUTS**



#### This Honeywell datasheet supports the following MICRO SWITCH™ DM & DP Series Basic Switch Listings

1DM1	1DM338	1DP8
1DM152	1DM401	2DM1
1DM171	1DM418	2DM11
1DM175	1DM423	2DM301
1DM176	1DM425	2DM310
1DM18	1DM435	2DM4
1DM2	1DM437	2DM409
1DM21	1DM5	2DM438
1DM23	1DM502	2DM6
1DM3	1DM503	2DM640
1DM301	1DM57	2DM8
1DM32	1DM79	2DM83
1DM335	1DP5	DM-10692

#### **ADDITIONAL INFORMATION**

The following associated literature is available on Honeywell's web site at sensing.honeywell.com:

- Product installation instructions
- Product range guide
- Product application-specific information
  - Application note: Sensors and Switches in Chemistry Analyzers

#### **AWARNING**

#### **PERSONAL INJURY**

DO NOT USE these products as safety or emergency stop devices or in any other application where failure of the product could result in personal injury.

Failure to comply with these instructions could result in death or serious injury.

#### WARNING

#### MISUSE OF DOCUMENTATION

- The information presented in this product sheet is for reference only. Do not use this document as a product installation guide.
- Complete installation, operation, and maintenance information is provided in the instructions supplied with each product.

Failure to comply with these instructions could result in death or serious injury.

#### WARRANTY/REMEDY

Honeywell warrants goods of its manufacture as being free of defective materials and faulty workmanship. Honeywell's standard product warranty applies unless agreed to otherwise by Honeywell in writing; please refer to your order acknowledgement or consult your local sales office for specific warranty details. If warranted goods are returned to Honeywell during the period of coverage, Honeywell will repair or replace, at its option, without charge those items it finds defective. The foregoing is buyer's sole remedy and is in lieu of all other warranties, expressed or implied, including those of merchantability and fitness for a particular purpose. In no event shall Honeywell be liable for consequential, special, or indirect damages.

While we provide application assistance personally, through our literature and the Honeywell website, it is up to the customer to determine the suitability of the product in the application.

Specifications may change without notice. The information we supply is believed to be accurate and reliable as of this printing. However, we assume no responsibility for its use.

#### Find out more

Honeywell serves its customers through a worldwide network of sales offices, representatives and distributors. For application assistance, current specifications, pricing or name of the nearest Authorized Distributor, contact your local sales office.

To learn more about Honeywell's sensing and control products, call +1-815-235-6847 or 1-800-537-6945, visit sensing.honeywell.com, or e-mail inquiries to

Sensing and Control Honeywell 1985 Douglas Drive North Golden Valley, MN 55422

honeywell.com

info.sc@honeywell.com

Honeywell

004980-2-EN IL50 GLO November 2013 Copyright © 2013 Honeywell International Inc. All rights reserved.