

CH1 CH1 CH2 2585

15HIHS

385 CHONAL

CH2



### High Power Laser Measurement Sensor

- Reliable detection from 50 mm to 5 m, even at an angle
- Compact housing and rotatable QD for tight spaces
- Reduce inventory and verify multiple conditions with a single device
- Simplified set up, remote monitoring, control and replacement with optional Remote Sensor Display(RSD)
- Jam detection model alerts operators to production line jams reducing or preventing downtime



# Multi-Purpose Laser Measurement Sensor

Versatile, easy-to-use problem solver





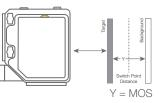


Dynamically adjusted laser power increases output for dark targets or objects at steep or uneven angles, while reducing power for shiny targets, providing accurate measurements across a wide range of challenging targets. A small beam spot minimizes measurement variation across color transitions.

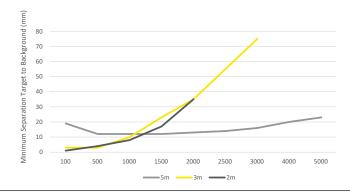


### Minimum Object Separation (MOS)

The minimum distance a target must be from the background to be reliably detected by a sensor. An MOS of 5 mm means the sensor can detect an object that is at least 5 mm from the background.

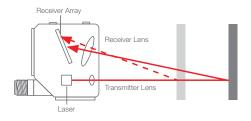


The 2 m triangulation sensor and 5 m time-of-flight sensor complement each other to solve a wide variety of applications. Triangulation technology is more robust in the near range while time-of-flight is more consistent across the entire range.





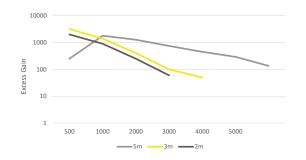
Triangulation sensors determine range by the position of the received light on the receiver array.



### Excess Gain

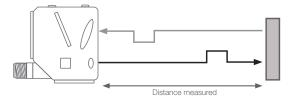
Excess gain is a measure of the minimum light energy needed for reliable sensor operation. Higher excess gain allows the sensor to detect darker objects at steeper angles.

The Q5X Series has very high excess gain. To detect the darkest targets, the 5 m time-of-flight sensor has higher excess gain as you get further away from the sensor compared to the 2m triangulation. Excess gain of 100x means that you can reliably detect an object that only returns 1% of the light reflected off of it – easily detecting black rubber, foam or neoprene.

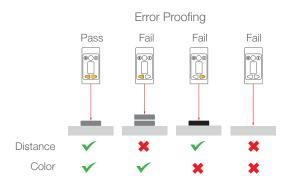


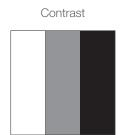
### Time-of-Flight (Long Range)

Time of flight sensors derive range from the time it takes light to travel from the sensor to the target and return.



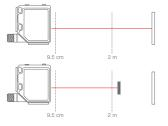
### Dual Mode: Distance and Intensity to Detect Any Change





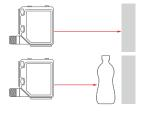
Detects intensity changes due to variation in surface finish, tone, or lightness

Extended Range — Presence/Absence



Teach reference to detect changes in contrast, even past the maximum measuring range

Clear Object Detection



Reliably detects transparent objects without the need of a retro reflector



## Metal Stamping Press

#### Challenge

In metal stamping press applications, metal sheets must be placed and properly indexed on the press before stamping. A solution is needed to verify that a metal sheet is present and that it is positioned correctly on the press to reduce the risk of material waste and/or damage to the press die. Metal parts are reflective, which can be difficult for many sensors to detect, and the background is often a similar color.

#### Solution

The Q5X sensor can both verify part presence and ensure that parts are properly indexed by verifying the leading edge of the material in the press. In addition, the Q5X can reliably detect shiny objects even at an acute angle. With background suppression, the sensor can ignore anything located beyond the cutoff point. Furthermore, with a range of up to 5 m, the Q5X can be mounted safely outside of the harsh process environment, reducing the risk of damage to the sensor, which saves replacement and maintenance costs.



Shiny or metal

## Shiny Target Applications

- Powertrain and Suspension Assembly
- End Effector Part Detection in Rack
- Part-in-Place
- Motion Complete

BANNER



## Clear Bottle Detection

#### Challenge

When bottles are removed from a depalletizer, the bottles are swept off the pallet by a sweeper arm, layer by layer. The bottles then move into a single file and continue downstream. It is important to monitor the bottles in the staging area to make sure that they have moved on before another layer is swept onto the conveyor. The unstable signal from the moving bottles and low contrast objects can be challenging for sensors to reliably detect.

#### Solution

The Q5X background suppression sensor detects when the staging area is clear of bottles, and the system is ready for the next layer of containers. The integral timing logic on the Q5X filters out any small gaps between objects as they move in a cluster. In dual teach mode— which measures both distance and light intensity—the Q5X can reliably detect the presence of clear bottles without the risk of double counting.



## **Clear Target Applications**

- Glass & Plastic Bottles and Jars
- Precise Edge Detection
- Counting stable output with no double count
- Clear Tray
  - Stack Height
- Shrink Wrap
- Roll Diameter
- Detection



# Dog Food Pallet Detection

#### Challenge

In packaging lines, the final step is the stretch wrapper. Bags of dog food are stacked on pallets, each pallet needs to be stretch wrapped to help protect the finished goods during transport. Varying pallet heights require a sensing solution to determine the position of the top of the pallet, in order to ensure that each pallet is fully wrapped.

#### Solution

The Q5X laser distance sensor is mounted to the top of the stretch wrapper to verify the height of dog food bags on the pallet. When the sensor no longer detects product at the taught distance, the stretch wrapper is stopped since the pallet is fully wrapped. The Q5X sensor is unaffected by color transitions and can reliably detect all different varieties of dog food, regardless of package color or reflectivity.



Packaging Target Applications

- End of Line Pallet Detection
- Shrink Wrap Detection
- Carton Full/Empty
- Case Packer
- Flexible Packaging/Pouch Filling

# Automotive Seat Inspection

#### Challenge

In automotive quality inspections, verifying the presence of dark parts against an equally dark background is extremely common. For example, many car seats consist of black fabric or leather material with black plastic components, such as levers and buttons to adjust seat height and tilt.

#### Solution

Banner's Q5X problem-solving sensor has no difficulty detecting dark targets on dark backgrounds when there is a height difference. The exceptionally high excess gain enables the Q5X sensor to reliably detect even the darkest objects (<6% reflective black targets) even against a dark target at all distances from 95 mm to 5 m.



## Dark Target Applications

- Black Plastic/Rubber/Leather Detection
- Tire Detection
- Dashboard Assembly
- Interior/Exterior Panel Assembly



# Jam Detection

#### What is Jam Detection?

Throughout conveyor lines there are many areas that are prone to jams causing packages to pile up. Jams require a person to intervene by manually shutting down the conveyor to clear the jam or to use tools to clear the jam while the conveyor is still running. This can impact throughput, cause damage to product, create excessive wear on equipment and can pose a safety concern for people working near the equipment.

#### What is the Problem with the Current Method for Detecting Jams?

The most common method for detecting jams is by using "jam photo-eyes". These jam photo-eyes require gaps between packages to detect a jam. It is very common for packages to be side by side and have no gaps between them. As a result, when no gaps are detected, the sensor falsely alerts the operator that there is a jam, wasting time and adding expense.

#### How does Banner Solve this Problem?

The Banner Q5X Jam Detection Sensor can detect jams faster and more accurately since it does not rely on gaps. Instead, it extends the functionality of Banner's existing dual mode technology to look for a change in signal strength and distance between the face of the sensor and the packages. The sensor can easily detect when packages are freely flowing and if the line becomes jammed, the Q5X immediately alerts the operator. This reduces false-positives and excessive delays in detecting product jams, while also allowing for increased line-speeds and throughput without concern for causing more false jam detections.




## Jam Detection Modes

*Jam Retroreflective:* Most reliable teach mode that can be used when teaching a back rail or other stationary target as a reference.

*Jam Background Suppression:* Allows for jam detection across a specific area without requiring a background.



### Q5X Series Sensor



## Accessories







SMBQ5XM4F



SMBQ5XDT

Г

SMBAMSQ5XIPRA

