



## HVAC DRIVE H300

EFFICIENCY AND RELIABILITY IN HVAC
SPECIALIST DRIVE

DRIVE OBSESSED

# HVAC DRIVE H300 THE SPECIALIST HVAC DRIVE FROM THE DRIVE SPECIALISTS

Control Techniques' HVAC Drive H300 variable frequency AC drive (VFD) is the result of extensive research and builds on our vast experience of the HVAC market.

The HVAC Drive H300, part of the Specialist series of industry-specific drive technologies, builds on our company's five decades of drives expertise, delivering precise, dependable flow control.

The HVAC Drive H300 dimensions are among the smallest in its class at every power rating. This saves valuable building real estate, makes the drives easy to handle, and maximizes mounting flexibility.



#### Free 5 year warranty\*

To share our confidence in the reliability of Control Techniques, select drives in the H300 range are eligible for Control Techniques' extended warranty, at no extra cost.

It is a testament to our exceptional track record for reliability, giving you total peace of mind that your investment is protected and your site will continue to run uninterrupted.

\* Free 5 year warranty covers drives up to and including frame 7 Warranty terms and conditions apply.



#### The drive for building HVAC

The HVAC Drive H300 has been designed to meet the needs of:

#### **Consultants and design engineers**

- All the necessary features to meet your building HVAC project specification requirements.
- A highly reliable product and support service: Simply specify, install and forget.

#### **Contractors**

Fast, easy and secure installation, commissioning and maintenance.

#### **Owners of commercial buildings**

- Achieves maximum building occupant comfort.
- Optimum energy saving and value with rapid ROI.

## A COMPLETE HVAC BUILDING AUTOMATION SOLUTION

The HVAC Drive H300 is optimized for fan/compressor control in HVAC applications and has all the features you would expect from a dedicated HVAC drive and more:



#### **Building automation systems**

- Seamless integration with Building Automation
   Systems with the following onboard communications supported:
  - i. BACnet, conformance tested to guarantee reliable operation
  - ii. Modbus RTU communications

#### **Custom software**

 Flexibility without a Building Management System with optional modules for running custom application software.

#### Fire mode

The HVAC Drive H300 has onboard Fire mode which allows the drive to continue running uninterrupted in the event of a fire. It can allow the safe extraction of smoke while the drive's other functions are maintained.

#### **High efficiency operating modes**

- Quiet operation with Rotor Flux Control modes, high switching frequencies (up to 16 kHz).
- Intelligent 10 speed drive cooling fan with minimum noise operation.

#### **Conformal coated PCB**

 High product reliability with conformally coated PCBs as standard.

#### **Compact dimensions**

 Among the most compact VFD in its class at every frame size, maximizing mounting flexibility.

#### **Dual PID**

 Built-in dual process PID loops that can operate independently or be combined to provide more complex functionality.



#### **Energy efficiency as standard**

- Exponential energy savings through fitting a Control Techniques Variable Frequency Drive into the application.
- HVAC Drive H300 provides high energy efficiency, up to 98% where very little energy is lost in the conversion.
- Motor control of super high efficiency sensor-less permanent magnet motors.
- Dynamic Volts/Hertz energy optimization minimises power loss under low load conditions.

#### **Energy savings**

- Energy savings features promise a low total cost ownership:
  - i. Sleep, Wake & VFD standby modes ensure minimal wasted energy
  - ii. Onboard power metering includes a cost per kWh function to track operating costs
  - iii. Energy savings estimated with CT Energy Efficiency Calculator

#### **Thermistor monitoring**

 A temperature sensor input is available which can directly provide an analog input without a transducer for control of fans and compressors. WWW.CONTROLTECHNIQUES.COM

6

#### The HVAC & Refrigeration market was identified as the largest single segment for growth within the top 8 growing Motor Drive Machinery Markets in 2020\*

As HVAC & Refrigeration global demands increase, so does the need for efficient operation and saving energy.

Drives are highly concentrated in the HVAC & Refrigeration market and play a key part in reducing energy consumption – Control Techniques' HVAC Drive H300 drives builds on decades of expertise to provide flexibility and reliability within this rapidly growing market.

#### **Extreme operating conditions**

Operate in conditions from -4 °F to 131 °F (-20 °C to 55 °C) 104 °F (40 °C) as standard, above with derating).

#### **Extended connectivity**

Extended connectivity with SI option modules (POWERLINK, EtherNet/IP, Modbus TCP/IP, EtherCAT, PROFINET, PROFIBUS, DeviceNet and CANopen)

#### **Quick commissioning**

HVAC Drive H300 portable memory devices: A Smartcard enables simplified maintenance and commissioning without a PC, storing parameters and system upgrades.









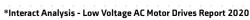


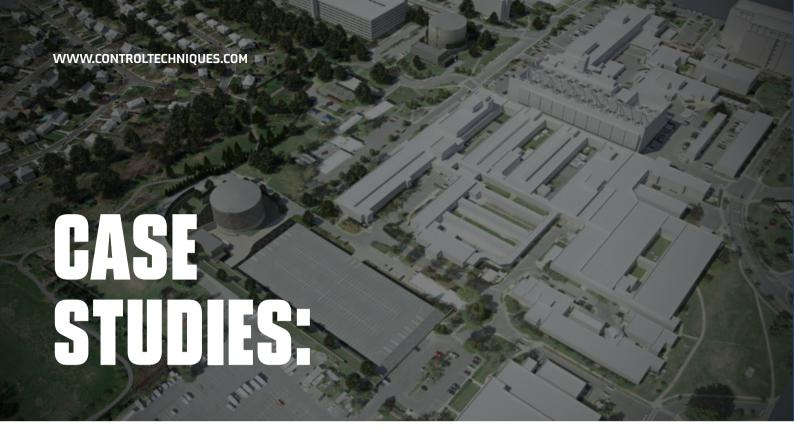








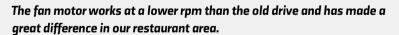




#### **AXXA LTD SUPPLIES**

#### UK firm, Axxa LTD supplies automation and motion control products and services internationally.

The company aims to be a helpful partner throughout the procurement process, be it a replacement part to get production lines up and running or specifying the best instrumentation system for a new or existing plant.



With the new drive, the wall has stopped shaking and the venue is not noisy anymore. From my point of view, this was a very simple project for us. Setting the drive up was very easy. It was up and running, the way we wanted, within half an hour. It was also easy to program; All Star Lanes have excellent support on hand if they ever need it.

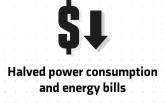
**Per Lutteman** - Director APS Engineering








Improved customer experience





#### **TEESSIDE POWER STATION**

The installation of variable speed drives for fan control in a Cooling tower at Teesside Power Station is reducing downtime, as well as giving the potential for improving overall generating efficiency.



The DOL starters produce mechanical snatch on high-inertia components, whilst, with the variable-speed drives, the fans are started gently and ramped up to its two-speed set-points. Equally, the stop sequence is a pre-determined ramp-down. We expect to see major benefits of reduced maintenance on this quadrant.

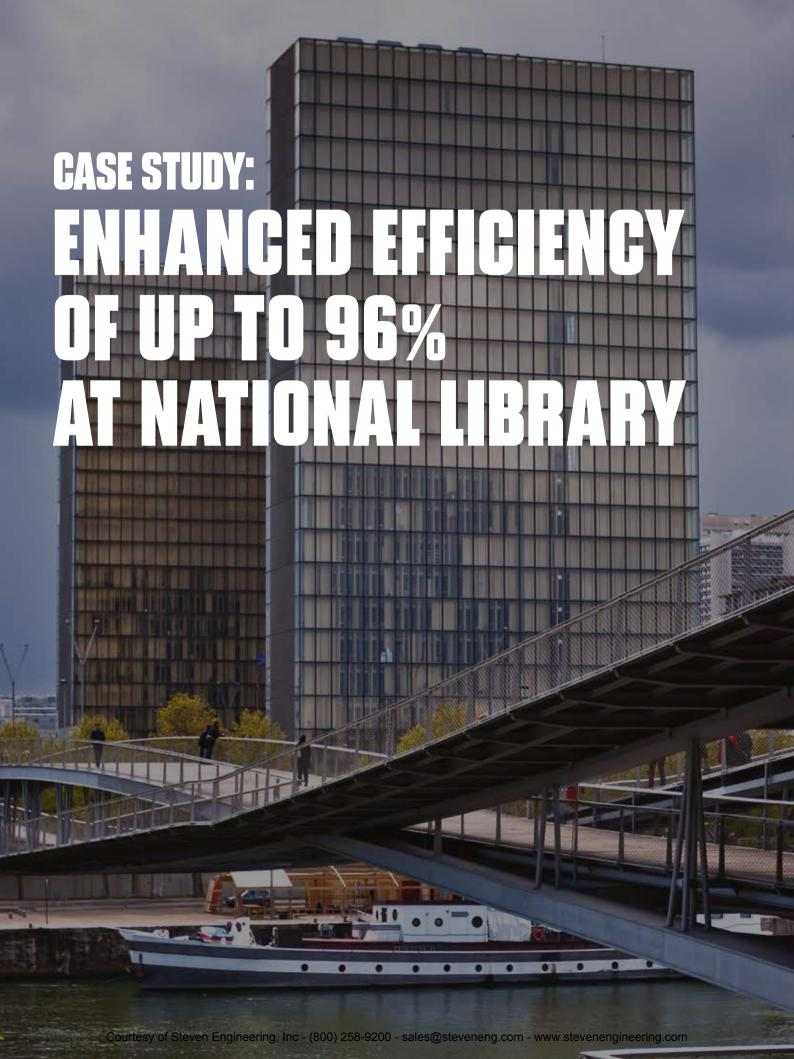
Jon Scott - Senior Electrical and Control Engineer PX LIMITED











The National Library of France (BnF) is the country's biggest library. Its collections comprise fourteen million books and periodicals, as well as a variety of other materials including manuscripts, prints & maps. To protect its valuable collections, BnF must operate an extremely reliable air conditioning system.

#### The Challenge

BnF had decided to replace an asynchronous variable speed drive assembly with a new drive system that would be used to power an air conditioning HVAC responsible for half of the library's reading rooms. This decision was made after an energy optimization study showed that the existing application's operating efficiency fell to just 50 % in winter.

#### The Solution

"The ROI calculation showed that it would make far more sense to swap the asynchronous drive system for high-performance synchronous technology"

**Jérôme Hardy**GED ADREM



To handle the variable torque load of the HVAC and ventilation applications, a solution was implemented comprising a LSRPM 250 115 hp (85 kW) motor and a Control Techniques variable speed drive unit.

#### **The Benefits**

#### The permanent magnet synchronous motor offers enhanced efficiency of up to 96 % over the whole operating speed range.

Another cost advantage comesfrom the sensorless control which simulates an encoder input with a high degree of precision. "With this solution, not only do we eliminate the cost of the encoder, but we also reduce the number of components and thus the probability of a breakdown", says Hardy.

Since then, the equipment has been monitored and compared with the data collected during commissioning. This makes it easier to detect drift, premature wear and overconsumption.

The assembly is connected to the BMS (building management system), an automated, centralized supervision system that gives the speed setpoint.

#### **DUST AND WATER RESISTANT**

### HVAC DRIVE H300 HIGH IP VARIANT

The HVAC Drive H300 offers a full IP65 solution with exactly the same dedicated HVAC features & capabilities as the standard models.

IP65 provides protection from total dust ingress and low pressure water jets from any direction, making it a simple choice for harsh environments and the outdoors\*. The HVAC Drive H300 is now one of the most protected drives on the market, maximizing uptime and productivity, while cutting maintenance costs.

#### **Standard and High IP drives**

The High IP drive will already be familiar to users of the HVAC Drive H300, with all the same features that make commissioning effortless. The Hand-Off-Auto keypad with the built-in real-time clock is still available, sealed, and the protective casing has been designed with easy servicing and usability in mind.

This new variant enables customers to use both standard and high IP drives for the same project, so there is no longer any headache with mixing-and-matching vendors or product feature sets, making project qualification straightforward.

#### Save on installation

The HVAC Drive H300 High IP drive is enclosed in a sturdy, protective yet light casing, providing a compact solution. This not only allows easy integration in harsh environments but wall mounting close to the motor reduces installation costs, through:

- No enclosure required
- Shorter cable lengths
- Less labor time/cost to install drive

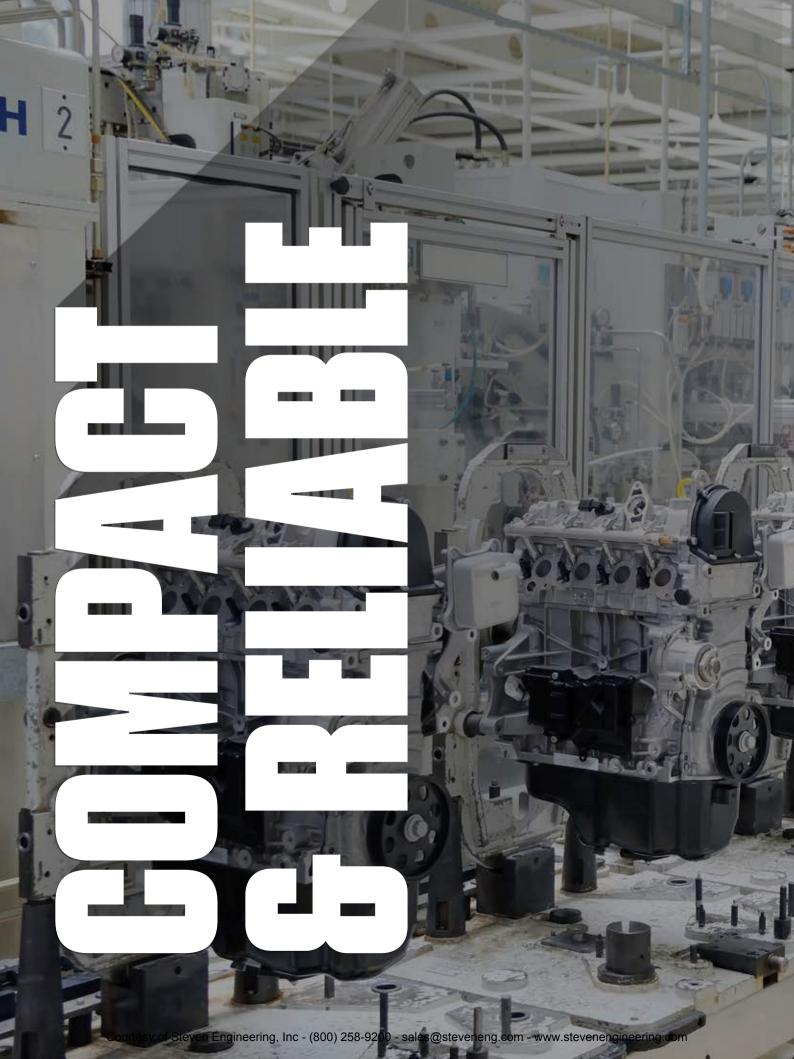
#### Free 5 year warranty

To share our confidence in the reliability of Control Techniques, the HVAC Drive H300 High IP product is also eligible for Control Techniques' extended warranty, at no extra cost.



\*Sun canopy is required

Warranty terms and conditions apply.





#### **SIMPLE COMMISSIONING**

## FOR HASSLE-FREE, EFFICIENT INSTALLATION

Install and go. Application-focused design mean optimum performance can be achieved straight out of the box, with minimal set-up.

#### **Guided commissioning tool**

Gain complete control of your drive with Control Techniques' Connect PC Software. The dynamic drive logic diagrams allow the visualisation and control of the drive in real time. The parameter browser enables viewing, editing and saving of parameters as well as importing parameter files.



Guided setup screen within the Connect PC software

#### Single setup menu

Setup using only the keypad couldn't be easier. There's no need to waste time looking for all the parameters - we've grouped them all together for you in one, streamlined menu.

All relevant parameters are literally at your fingertips to easily configure and monitor your application.

All additional parameters are still accessible through the advanced menus, for un-precedented control and finetuning.

## FREE STANDING DRIVE RANGE

Ready to use pre-engineered high power drives

#### Highly efficient pre-engineered motor control system

Control Techniques' Free Standing Drive optimises motor energy efficiency and comes ready to use, pre-assembled in its own industry-standard enclosure with all necessary system components included. The HVAC Drive H300's Free Standing Drive variant complements and extends the product range, while having all of the core product's capabilities & features.

#### Light weight, but no light weight!

The H300 is also available with Control Techniques' largest frame, which not only offers 700 hp (500 kW) of power in a single module, but at 287 lb (130 kg) is up to 132 lb (60 kg) lighter than competitor drives. Its small footprint and pre-engineered accessories make it easy to install or retrofit in industry-standard cubicles.

#### No extra engineering required

The Free Standing Drive fits a small footprint, and it's easy to integrate with common cubicles, including as standard: load switch, fuses, fan, line & sharing chokes and cabling. The enclosure can also be supplied with a door-mounted HMI with Real-Time Clock, for easy set-up and maintenance.

Thanks to the dedicated online configurator, getting a quote and ordering is as simple as can be. Even more, we can ship your Free Standing Drive to you at very short lead times, saving weeks on typical industry standards.

Large frame power module in pre-assembled enclosure





## CONTROL TECHNIQUES PC TOOLS

#### **Energy savings estimation**

Control Techniques' energy optimization software helps you analyse energy usage for flow applications and quantify the cost savings of using your Control Techniques drive.

- Estimation of energy usage using Control Techniques variable frequency drives for HVAC applications
- Identify the payback period through the energy savings from using a HVAC
   Drive H300 over conventional control methods







#### **Diagnostic Tool**

The Diagnostic Tool App is a fast and simple tool, which allows users to quickly resolve any error codes that the drive may show. Built within the app are easy to locate wiring diagrams for first time setup and fault finding with links to the relevant comprehensive manuals.

The app also has full contact details of the technical support teams around the world to aid you with technical assistance.

Available for iOS, Android and WindowsTM, download the app for free at:

www.controltechniques.com/mobile-applications







\*For Microsoft users, please note that this mobile app operates with Windows 10 only.

#### Slot for Smartcard/SD card for parameter storage and cloning

#### **Easy click-in keypad connector**

#### Multi-language LCD keypad

With Hand, Off and Auto controls and built-in real-time clock for run time scheduling

#### 3x System Integration (SI) module slots for communications and I/0\*\*

#### Onboard I/O

2 x analog inputs 3 x configurable digital I/O
2 x analog outputs 2 x form C relay outputs
3 x digital inputs 1 x Safe Torque Off (STO) input


\*\*SI-I/O option provides additional  $4 \times digital I/O$ ,  $3 \times analog$  inputs (default)/digital inputs,  $1 \times analog$  output (default)/digital input,  $2 \times relays$ 

#### User-friendly pluggable control connections

\*Features and their locations vary on some drive sizes







#### **Onboard EMC filter\***

#### **Conformal coating as standard**

#### **Aluminum chassis**

Allows flexible mounting, with high performance extruded heatsink.

#### **User-friendly power connections**

With removable terminals\*.

#### Adaptive multi-speed fan control

The fan can also be replaced by the user after installation

#### **Robust cable management system**

Grounding point for shielded control and power cables

3-pin RS485 Modbus communications as standard

## HVAC DRIVE H300 ORDERING GUIDE

#### **Normal duty operation**

Suitable for HVAC applications, with a current overload requirement of 110% for 60 s\*.

#### **Conformance**

- IP20 / NEMA1 / UL TYPE 1 \*UL open class as standard, additional conduit kit needed to achieve Type 1
- IP65 / NEMA4 / UL TYPE 12 rating is achieved on the rear of the drive when through panel mounted
- \*Frame size 9D, 9E, 10D and 10E achieve IP55 / NEMA 4 / UL Type 12
- Ambient temperature -4 °F to 104 °F (-20 °C to 40 °C) as standard. Up to 131 °F (55 °C) with derating
- Humidity 95 % maximum (non-condensing) at 40 °C (104 °F)
- Altitude: 9900 ft (0 to 3000 m), derate 1 % per 330 ft (100 m) between 3300 ft (1000 m) and 9900 ft (3000 m)
- Random Vibration Tested in accordance with IEC 60068-2-64
- Bump Tested in accordance with IEC 60068-2-29
- Sinusoidal Vibration Tested in accordance with IEC 60068-2-6
- Mechanical Shock Tested in accordance with IEC 60068-2-29
- Storage temperature -40 °F to 131 °F (-40 °C to 55 °C) or up to 158 °F (70 °C) for short-term storage
- Electromagnetic Immunity complies with EN 61800-3 and EN 61000-6-2
- With onboard EMC filter, emissions comply with EN 61800-3 (category C3)
- EN 61000-6-3 and EN 61000-6-4 with optional footprint EMC filter
- IEC 60146-1-1 Supply conditions (category C1 or C2 depending on rating)
- IEC 61800-5-1 (Electrical Safety)
- IEC 61131-2 I/O
- EN 61000-3-12 with optional line reactor
- UL 508C (Electrical Safety)

#### Keypads

Description	Order code
KI-HOA Keypad RTC H300	8240000018500
Remote HOA Keypad RTC	8240000019700
KI-485 Adaptor	8240000016100

<sup>\*</sup>For more detailed information please see technical documents.

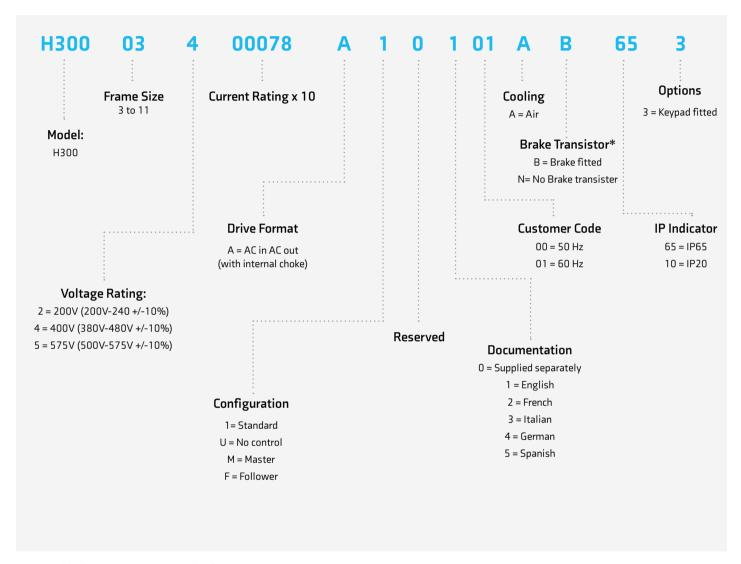




Frame size	Dimensions		Weight
	in (HxWxD)	mm (HxWxD)	lb (kg)
3	15.0 x 3.3 x 7.9	382 x 83 x 200	9.9 (4.5)
4	15.4 x 4.9 x 7.9	391 x 124 x 200	14.3 (6.5)
5	15.4 x 5.6 x 7.6	391 x 143 x 200	16.3 (17.4)
6	15.4 x 8.3 x 8.9	391 x 210 x 227	30.9 (14)
7	21.9 x 10.6 x 11.0	557 x 270 x 280	61.7 (28)
8	31.6 x 12.2 x 11.4	803 x 310 x 290	110.2 (50)
9A	43.6 x 12.2 x 11.4	1108 x 310 x 290	146.6 (66.5)
9E/10E	42.1 x 12.2 x 11.4	1069 x 310 x 290	101.4 (46)
90/100	Rectifier 15.8 x 12.2 x 11.4	Rectifier 355 x 310 x 290	26.5 (12)
30/100	Inverter 30.4 x 12.2 x 11.4	Inverter 773 x 310 x 290	75 (34)
11E	48.9 x 12.2 x 12.3	1242 x 310 x 312	138.9 (63)
12T	68.9 x 11.6 x 20.7	1750 x 295 x 526	287 (130)

High IP	Dimensions		Weight
	in (HxWxD)	mm (HxWxD)	lb (kg)
Frame 03	22.5 x 10.1 x 8.7	570 x 256 x 225	16.5 (7.5)
Frame 04	22.3 x 10.1 x 8.7	572 x 256 x 221	20.5 (9.3)
Frame 05	22.5 x 10.1 x 8.7	572 x 256 x 221	22.0 (10.0)
Frame 06	22.7 x 12.5 x 9.8	575 x 317 x 248	37.3 (16.9)

#### PRODUCT CODE STRUCTURE



<sup>\*</sup>B only for frames 3 - 8. N only for frames 9 - 11.

#### **Manuals**

H300 is supplied with a Step-by-Step Setup Guide to assist with fast, efficient commissioning. A detailed user guide is also available to download online, or can be requested from Control Techniques Drive Centers and Partners.

#### **HVAC DRIVE H300**

### MODEL NUMBER AND RATINGS

200/240 Vac ±10%

			Normal Duty		
Product Code*	Supply Phases	IP20 Max continuous current (A)	Motor shaft power (hp)	Motor shaft power (kW)	IP65 Max continuous current (A)
H300-03200066A	3	6.6	1.5	1.1	6.6
H300-03200080A	3	8	2	1.5	8
H300-03200110A	3	11	3	2.2	11
H300-03200127A	3	12.7	3	3	12.7
H300-04200180A	3	18	5	4	18
H300-04200250A	3	25	7.5	5.5	22
H300-05200300A	3	30	10	7.5	30
H300-06200500A	3	50	15	11	50
H300-06200580A	3	58	20	15	
H300-07200750A	3	75	25	18.5	
H300-07200940A	3	94	30	22	
H300-07201170A	3	117	40	30	
H300-08201490A	3	149	50	37	
H300-08201800A	3	180	60	45	
H300-09202160A	3	216	75	55	
H300-09202660A	3	266	100	75	
H300-09202160E	3	216	75	55	
H300-09202660E	3	266	100	75	
H300-10203250E	3	325	125	90	
H300-10203600E	3	360	150	110	

<sup>\*</sup>Note: this is the short product code, add A10101AB103 or A10101AB653 to this code when ordering

#### 380/480 Vac ±10%

			Normal Duty		
Product Code*	Supply Phases	IP20 Max continuous current (A)	Motor shaft power (hp)	Motor shaft power (kW)	IP65 Max continuous current (A)
H300-03400034A	3	3.4	1.5	1.1	3.4
H300-03400045A	3	4.5	2	1.5	4.5
H300-03400062A	3	6.2	3	2.2	6.2
H300-03400077A	3	7.7	5	3	7.7
H300-03400104A	3	10.4	5	4	10.4
H300-03400123A	3	12.3	7.5	5.5	11
H300-04400185A	3	18.5	10	7.5	18.5
H300-04400240A	3	24	15	11	21
H300-05400300A	3	30	20	15	29
H300-06400380A	3	38	25	18.5	38
H300-06400480A	3	48	30	22	48
H300-06400630A	3	63	40	30	
H300-07400790A	3	79	50	37	
H300-07400940A	3	94	60	45	
H300-07401120A	3	112	75	55	
H300-08401550A	3	155	100	75	
H300-08401840A	3	184	125	90	
H300-09402210A	3	221	150	110	
H300-09402660A	3	266	200	132	
H300-09402210E	3	221	150	110	
H300-09402660E	3	266	200	132	
H300-10403200E	3	320	250	160	
H300-10403610E	3	361	300	200	
H300-11404370E	3	437	350	225	
H300-11404870E	3	487	400	250	
H300-11405070E	3	507	450	280	

<sup>\*</sup>Note: this is the short product code, add A10101AB103 or A10101AB653 to this code when ordering

#### WWW.CONTROLTECHNIQUES.COM

#### 500/575 Vac ±10%

			Normal Duty		
Product Code*	Supply Phases	IP20 Max continuous current (A)	Motor shaft power (hp)	Motor shaft power (kW)	IP65 Max continuous current (A)
H300-05500039A	3	3.9	3	2.2	3.9
H300-05500061A	3	6.1	5	4	6.1
H300-05500100A	3	10	7.5	5.5	10
H300-06500120A	3	12	10	7.5	12
H300-06500170A	3	17	15	11	17
H300-06500220A	3	22	20	15	22
H300-06500270A	3	27	25	18.5	27
H300-06500340A	3	34	30	22	34
H300-06500430A	3	43	40	30	
H300-07500530A	3	53	50	37	
H300-07500730A	3	73	60	45	
H300-08500860A	3	86	75	55	
H300-08501080A	3	108	100	75	
H300-09501250A	3	125	125	90	
H300-09501550A	3	155	150	110	
H300-09501250E	3	125	125	90	
H300-09501500E	3	150	150	110	
H300-10502000E	3	200	200	130	
H300-11502480E	3	248	250	175	
H300-11502880E	3	288	300	225	
H300-11503150E	3	315	350	250	

<sup>\*</sup>Note: this is the short product code, add A10101AB103 or A10101AB653 to this code when ordering

#### 500/690 Vac ±10%

Supply Phases   Current (A)   (hp)   (kW)   Current (A)   (Hp)   (kW)   Current (A)   (Hp)   (kW)   (kW)				Normal Duty		
H300-07600300A         3         30         30         22           H300-07600360A         3         36         40         30           H300-07600460A         3         46         50         37           H300-07600520A         3         52         60         45           H300-08600860A         3         73         75         55           H300-08601080A         3         108         125         90           H300-09601250A         3         125         150         110           H300-09601250A         3         125         150         110           H300-09601250E         3         125         150         110           H300-09601250E         3         155         175         132           H300-10601720E         3         172         200         160           H300-11602750E         3         225         250         200           H300-11602750E         3         275         300         250	Product Code*	Supply Phases				IP65 Max continuous current (A)
H300-07600360A       3       36       40       30         H300-07600520A       3       46       50       37         H300-07600520A       3       52       60       45         H300-07600730A       3       73       75       55         H300-08601080A       3       108       125       90         H300-09601250A       3       125       150       110         H300-09601500A       3       125       150       110         H300-09601550E       3       125       150       110         H300-10601720E       3       172       200       160         H300-11602750E       3       225       250       200         H300-11602750E       3       275       300       250	H300-07600230A	3	23	25	18.5	
H300-07600460A       3       46       50       37         H300-07600520A       3       52       60       45         H300-07600730A       3       73       75       55         H300-08600860A       3       86       100       75         H300-09601250A       3       125       150       110         H300-09601250A       3       150       175       132         H300-09601250E       3       125       150       110         H300-09601250E       3       155       175       132         H300-10601720E       3       172       200       160         H300-11602250E       3       225       250       200         H300-11602250E       3       225       250       200	H300-07600300A	3	30	30	22	
H300-07600520A 3 52 60 45 H300-07600730A 3 73 75 55 H300-08600860A 3 86 100 75 H300-08601080A 3 108 125 90 H300-09601250A 3 125 150 110 H300-09601250A 3 150 175 132 H300-09601250E 3 125 150 110 H300-09601250E 3 155 175 132 H300-10601720E 3 172 200 160 H300-10601970E 3 225 250 200 H300-11602750E 3 275 300 250	H300-07600360A	3	36	40	30	
H300-07600730A       3       73       75       55         H300-08600860A       3       86       100       75         H300-08601080A       3       108       125       90         H300-09601250A       3       125       150       110         H300-09601500A       3       150       175       132         H300-09601250E       3       155       175       132         H300-10601720E       3       172       200       160         H300-11602750E       3       225       250       200         H300-11602750E       3       275       300       250	H300-07600460A	3	46	50	37	
H300-08600860A       3       86       100       75         H300-08601080A       3       108       125       90         H300-09601250A       3       125       150       110         H300-09601500A       3       150       175       132         H300-09601250E       3       125       150       110         H300-09601550E       3       155       175       132         H300-10601720E       3       172       200       160         H300-11602250E       3       225       250       200         H300-11602750E       3       275       300       250	H300-07600520A	3	52	60	45	
H300-08601080A 3 108 125 90  H300-09601250A 3 125 150 110  H300-09601500A 3 150 175 132  H300-09601250E 3 125 150 110  H300-09601550E 3 155 175 132  H300-10601720E 3 172 200 160  H300-10601970E 3 197 250 185  H300-11602250E 3 225 250 200  H300-11602750E 3 275 300 250	H300-07600730A	3	73	75	55	
H300-09601250A       3       125       150       110         H300-09601500A       3       150       175       132         H300-09601250E       3       125       150       110         H300-09601550E       3       155       175       132         H300-10601720E       3       172       200       160         H300-10601970E       3       197       250       185         H300-11602250E       3       225       250       200         H300-11602750E       3       275       300       250	H300-08600860A	3	86	100	75	
H300-09601500A       3       150       175       132         H300-09601250E       3       125       150       110         H300-09601550E       3       155       175       132         H300-10601720E       3       172       200       160         H300-10601970E       3       197       250       185         H300-11602250E       3       225       250       200         H300-11602750E       3       275       300       250	H300-08601080A	3	108	125	90	
H300-09601250E       3       125       150       110         H300-09601550E       3       155       175       132         H300-10601720E       3       172       200       160         H300-10601970E       3       197       250       185         H300-11602250E       3       225       250       200         H300-11602750E       3       275       300       250	H300-09601250A	3	125	150	110	
H300-09601550E       3       155       175       132         H300-10601720E       3       172       200       160         H300-10601970E       3       197       250       185         H300-11602250E       3       225       250       200         H300-11602750E       3       275       300       250	H300-09601500A	3	150	175	132	
H300-10601720E       3       172       200       160         H300-10601970E       3       197       250       185         H300-11602250E       3       225       250       200         H300-11602750E       3       275       300       250	H300-09601250E	3	125	150	110	
H300-10601970E       3       197       250       185         H300-11602250E       3       225       250       200         H300-11602750E       3       275       300       250	H300-09601550E	3	155	175	132	
H300-11602250E     3     225     250     200       H300-11602750E     3     275     300     250	H300-10601720E	3	172	200	160	
<b>H300-11602750E</b> 3 275 300 250	H300-10601970E	3	197	250	185	
	H300-11602250E	3	225	250	200	
<b>H300-11603050E</b> 3 305 400 280	H300-11602750E	3	275	300	250	
	H300-11603050E	3	305	400	280	

<sup>\*</sup>Note: this is the short product code, add A10101AB103 or A10101AB653 to this code when ordering

#### WWW.CONTROLTECHNIQUES.COM

#### Frame 12

Product Code*				Heavy [	Juty			Norma	al Duty	
Product Code*	Frame Size	Rated Current	Motor Sh	aft Power	Peak Current	Peak Current	Rated Current	Motor Sh	aft Power	Peak Current
		(A)	(HP)	(kW)	Open Loop (A)	RFC (A)	(A)	(HP)	(kVV)	(A)
380 - 480 V										
M000-12404800T	12	480	400	250	672	672	608	500	315	668
M000-12405660T	12	566	450	315	792	792	660	550	355	726
M000-12406600T	12	660	550	355	924	924	755	650	400	831
M000-12407200T	12	720	600	400	1008	1008	865	700	500	952
500 - 575 V										
M000-12503150T	12	315	350	250	441	441	360	350	250	396
M000-12503600T	12	360	350	250	504	504	410	400	300	451
M000-12504100T	12	410	400	300	574	574	460	450	330	506
M000-12504600T	12	460	450	330	644	644	510	500	370	561
500 - 690 V										
M000-12603150T	12	315	500	280	441	441	360	550	355	396
M000-12603600T	12	360	550	355	504	504	410	600	400	451
M000-12604100T	12	410	600	400	574	574	460	650	450	506
M000-12604600T	12	460	650	450	644	644	510	700	500	561

#### **Notes:**

Frame 12 is only available as an unassigned power module (M000) and an H300 control module must also be ordered

- Internal 125 kW brake chopper included as standard.
- Implement 4,200 hp (2.8 MW) drive systems by connecting this module in parallel

For more information on these features and the rest of the capabilities of this module, please see the latest issue of the Modular Power Brochure



#### **ACCESSORIES ORDERING GUIDE**

#### **Comprehensive options for flexibility**

Keypad type		Description
KI-HOA Keypad RTC - Green (Supplied as standard)		The KI-HOA Keypad RTC provides Hand-Off-Auto control. The display presents up to four lines of real text with multi- language translation, enhancing clarity and increasing ease of use. A battery operated real-time clock allows scheduling of run and off periods and adds accurate time stamping to diagnostics to aid rapid fault resolution
Remote HOA Keypad RTC	****** 8187**	Remote mountable keypad, allowing flexible mounting on the outside of a panel (meets reverse order NEMA 12 / IP54). The keypad offers Hand-Off-Auto control and can present up to four lines of real text with multi-language translation, enhancing clarity and increasing ease of use. Battery operated real-time clock allows scheduling of run and off periods and adds accurate time stamping to logged events, aiding diagnostics
KI-485 Adaptor	-	This adaptor can be fitted in place of the drive keypad and provides additional ports to communicate via RS485. The adaptor is commonly used for programming the drive.
System Integration Modules	- Communications	
SI-Ethernet	<b>*</b>	External Ethernet module that supports EtherNet/IP and Modbus TCP/IP and has an integrated web server that can generate emails. The module can be used to provide high speed drive access, global connectivity and integration with IT network technologies, such as wireless networking.
SI-EtherCAT	<b>~</b>	SI-EtherCAT allows H300 to connect and interface with EtherCAT networks.
SI-PROFINET		SI-PROFINET allows H300 to communicate and interface with PROFINET PLCs and networks.
SI-PROFIBUS		PROFIBUS interface module PROFIBUS-DP (Decentralized Peripheral) interface module enables follower connectivity. It is possible to use more than one SI-PROFIBUS or a combination of SI-PROFIBUS and other option modules to add additional functionality, or additional PLC features
SI-DeviceNet	<b>*</b>	DeviceNet networking system interface module enables follower connectivity. It is possible to use more than one SI-DeviceNet or a combination of SI-DeviceNet and other option modules to provide additional functionality such as extended I/O, gateway functionality, or additional PLC features
SI-CANopen		CANopen interface module supporting various profiles, including several drive profiles
SI-POWERLINK		POWERLINK interface module supporting all AC drive families and conforming to the latest POWERLINK standard.
MCi200		Second processor, providing advanced customisation using standard IEC61131-3 programming languages
MCi210		Extended advanced machine control using industry standard IEC61131-3 programming languages with simultaneous Connectivity to 2 separate Ethernet networks
Additional I/O and NV media	ı cards	
SI-I/O	<b>*</b>	Extended I/O interface module to increase the number of I/O points on a drive. Provides additional: $4 \times Digital I/O$ , $3 \times Analog inputs$ (default)/Digital inputs, $1 \times Analog output$ (default)/Digital input, $2 \times Relays$
Smartcard	Nider: Make telepre	The optional Smartcard memory device can be used to back-up parameter sets, as well as copying them from one drive to another
SD Card Adaptor	<u></u>	Conversion device that allows an SD card to be inserted into the Smartcard slot, for parameter cloning and application programs
		•

#### **ACCESSORIES ORDERING GUIDE**

#### **Retrofit brackets**

To allow an H300 to be fitted in existing Unidrive SP and Affinity surface mount installations.

Frame size	Order code
4	3470-0062
5	3470-0066
6	3470-0074
7	3470-0078
8	3470-0087
9A, 9E, & 10	3470-0118

#### **Option modules**

Option module	Order code
SI-PROFIBUS	82400000017500
SI-Ethernet	82400000017900
SI-EtherCAT	8240000018000
SI-DeviceNet	82400000017700
SI-CANopen	82400000017600
SI-POWERLINK	82400000021600
SI-PROFINET RT	82400000018200
MCi200	82400000017000
MCi210	82400000016700
SI-I/O	8240000017800

#### **Through-hole IP65 kits**

Frame size	Order code
3	3470-0053
4	3470-0056
5	3470-0067
6	3470-0055
7	3470-0079
8	3470-0083

#### Tile mount kit

Frame size	Order code
3	3470-0049
4	3470-0060
5	3470-0073

#### **Through-hole IP55 kits**

Frame size	Order code
9A	3470-0119
9E/10E	3470-0105
10 Inverter	3470-0108
10 Rectifier	3470-0106
11E&11T	3470-0126
11D Inverter	3470-0130
11 Rectifier	3470-0123

#### **General kit items**

Item	Order code
Frame size 3 & 4 power connector split kit	3470-0064

#### **Optional media and accessories**

Description	Order code
SD-Smartcard Adaptor	3470-0047
Smartcard (64KB)	2214-0010

#### **ACCESSORIES ORDERING GUIDE**

#### DC bus paralleling kits

Frame size	Order code
3	3470-0048
4	3470-0061
5	3470-0068
6	3470-0063
6 (connect to frame 3,4 & 5)	3470-0111

#### **Line reactors**

Frame size	Order code
9E 230 V/460 V	
9E 575 V/690 V	Consult Factory
10E 230 V/460 V	
10E 575 V/690 V	

#### **UL type 1 conduit kits**

Frame size	Order code
384	6521-0071
5	3470-0069
6	3470-0059
7	3470-0080
8 & 9A	6500-0106
9E & 10E	3470-0115
11	3470-0136

#### **Optional external EMC filters**

The H300's built-in EMC filter complies with EN 61800-3\*. External EMC filters are required for compliance with EN 61000-6-4.

Frame size	Voltage	Order code
2	230 V	4200-3230
3	460 V	4200-3480
4	230 V	4200-0272
4	460 V	4200-0252
	230 V	4200-0312
5	460 V	4200-0402
	575 V	4200-0122
	230 V	4200-2300
6	460 V	4200-4800
	575 V	4200-3690
	230 V	4200-1132
7	460 V	4200-1132
,	575 V	4200-0672
	690 V	4200-0672
	230 V	4200-1972
8	460 V	4200-1972
0	575 V	4200-1662
	690 V	4200-1662
	230 V	4200-3021
9A	460 V	4200-3021
9A	575 V	4200-1660
	690 V	4200-1660
	230 V	4200-4460
9E &10E	460 V	4200-4460
3L OTUE	575 V	4200-2210
	690 V	4200-2210
11	460 V	4200-0099
	575 V & 690 V	4200-0690

 $<sup>\</sup>hbox{\bf *For more detailed information please see technical documents}.$ 

## DRIVE OBSESSED

### CONTROL C TECHNIQUES

Control Techniques has been designing and manufacturing the best variable speed drives in the world since 1973.

Our customers reward our commitment to building drives that outperform the market. They trust us to deliver on time every time with our trademark outstanding service.

More than 45 years later, we're still in pursuit of the best motor control, reliability and energy efficiency you can build into a drive. That's what we promise to deliver, today and always.

1.4K+ 70

**Employees** 

Countries

#### **#1 FOR ADVANCED**

### MOTOR AND DRIVE TECHNOLOGY



#### Nidec Corporation is a global manufacturer of electric motors and drives.

Nidec was set up in 1973. The company made small precision AC motors and had four employees. Today, it's a global corporation that develops, builds and installs cutting-edge drives, motors and control systems in over 70 countries with a workforce of more than 110,000.

You'll find its innovations in thousands of industrial plants, IoT products, home appliances, cars, robotics, mobile phones, haptic devices, medical apparatus and IT equipment all over the world.

**Employees** 

109K S14.6B 70+ 33

**Group Turnover** 

Countries

**Companies** 



#### CONTROL TECHNIQUES. NO ONE KNOWS DRIVES LIKE WE DO.

Our drive obsessive representatives will drive you in the right direction and give you first class support whenever you need it.

For more information, or to find your local drive centre, visit:

www.controltechniques.com www.driveobsessed.com

Connect with us











©2022 Nidec Control Techniques Limited. The information contained in this brochure is for guidance only and does not form part of any contract. The accuracy cannot be guaranteed as Nidec Control Techniques Ltd have an ongoing process of development and reserve the right to change the specification of their products without notice.

Nidec Control Techniques Limited. Registered Office: The Gro, Newtown, Powys SY16 3BE.

Registered in England and Wales. Company Reg. No. 01236886.



P.N. 0781-0748-02 06/22

